

Product datasheet for RC224218L4

9620 Medical Center Drive, Ste 200 Rockville, MD 20850, US Phone: +1-888-267-4436 https://www.origene.com techsupport@origene.com EU: info-de@origene.com CN: techsupport@origene.cn

OriGene Technologies, Inc.

LYPD8 (NM_001085474) Human Tagged Lenti ORF Clone

Product data:

Product Type: Expression Plasmids

Product Name: LYPD8 (NM_001085474) Human Tagged Lenti ORF Clone

Tag: mGFP Symbol: LYPD8

Mammalian Cell Puromycin

Selection:

Vector: pLenti-C-mGFP-P2A-Puro (PS100093)

E. coli Selection: Chloramphenicol (34 ug/mL)

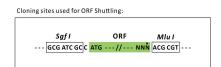
ORF Nucleotide The ORF insert of this cl

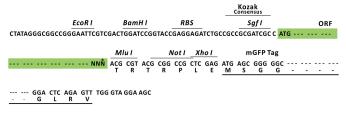
Sequence:

The ORF insert of this clone is exactly the same as(RC224218).

Restriction Sites: Sgfl-Mlul

Cloning Scheme:





* The last codon before the Stop codon of the ORF.

ACCN: NM 001085474

ORF Size: 711 bp



LYPD8 (NM_001085474) Human Tagged Lenti ORF Clone - RC224218L4

OTI Disclaimer: The molecular sequence of this clone aligns with the gene accession number as a point of

reference only. However, individual transcript sequences of the same gene can differ through naturally occurring variations (e.g. polymorphisms), each with its own valid existence. This clone is substantially in agreement with the reference, but a complete review of all prevailing

variants is recommended prior to use. More info

OTI Annotation: This clone was engineered to express the complete ORF with an expression tag. Expression

varies depending on the nature of the gene.

Components: The ORF clone is ion-exchange column purified and shipped in a 2D barcoded Matrix tube

containing 10ug of transfection-ready, dried plasmid DNA (reconstitute with 100 ul of water).

Reconstitution Method: 1. Centrifuge at 5,000xg for 5min.

2. Carefully open the tube and add 100ul of sterile water to dissolve the DNA.

3. Close the tube and incubate for 10 minutes at room temperature.

4. Briefly vortex the tube and then do a quick spin (less than 5000xg) to concentrate the liquid

at the bottom.

5. Store the suspended plasmid at -20°C. The DNA is stable for at least one year from date of

shipping when stored at -20°C.

RefSeq: <u>NM 001085474.1, NP 001078943.1</u>

RefSeq Size: 1205 bp
RefSeq ORF: 714 bp
Locus ID: 646627
UniProt ID: Q6UX82

Cytogenetics: 1q44

MW: 25.1 kDa

Gene Summary: Secreted protein specifically required to prevent invasion of Gram-negative bacteria in the

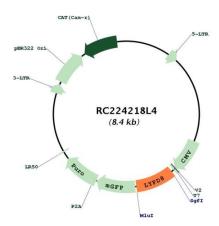
inner mucus layer of the colon epithelium, a portion of the large intestine which is free of commensal microbiota. Prevents invasion of flagellated microbiota by binding to the flagellum of bacteria, such as P.mirabilis, thereby inhibiting bacterial motility in the intestinal

lumen. Segregation of intestinal bacteria and epithelial cells in the colon is required to

preserve intestinal homeostasis.[UniProtKB/Swiss-Prot Function]



Product images:



Circular map for RC224218L4