

# Product datasheet for RC223992L3

### OriGene Technologies, Inc.

9620 Medical Center Drive, Ste 200 Rockville, MD 20850, US Phone: +1-888-267-4436 https://www.origene.com techsupport@origene.com EU: info-de@origene.com CN: techsupport@origene.cn

## HIP55 (DBNL) (NM\_001014436) Human Tagged Lenti ORF Clone

#### **Product data:**

**Product Type:** Expression Plasmids

Product Name: HIP55 (DBNL) (NM 001014436) Human Tagged Lenti ORF Clone

Tag: Myc-DDK
Symbol: HIP55

Synonyms: ABP1; HIP-55; HIP55; SH3P7

Mammalian Cell Puromycin

Selection:

**Vector:** pLenti-C-Myc-DDK-P2A-Puro (PS100092)


E. coli Selection: Chloramphenicol (34 ug/mL)

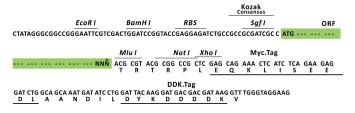
**ORF Nucleotide** The ORF insert of this clone is exactly the same as(RC223992).

Sequence:

**Restriction Sites:** Sgfl-Mlul

**Cloning Scheme:** 



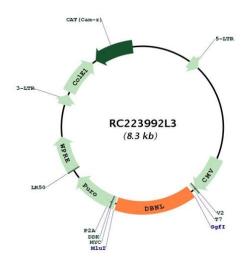


 $<sup>\</sup>ensuremath{^*}$  The last codon before the Stop codon of the ORF.





### Plasmid Map:



**ACCN:** NM\_001014436

ORF Size: 1293 bp

OTI Disclaimer: The molecular sequence of this clone aligns with the gene accession number as a point of

reference only. However, individual transcript sequences of the same gene can differ through naturally occurring variations (e.g. polymorphisms), each with its own valid existence. This clone is substantially in agreement with the reference, but a complete review of all prevailing

variants is recommended prior to use. More info

**OTI Annotation:** This clone was engineered to express the complete ORF with an expression tag. Expression

varies depending on the nature of the gene.

**Components:** The ORF clone is ion-exchange column purified and shipped in a 2D barcoded Matrix tube

containing 10ug of transfection-ready, dried plasmid DNA (reconstitute with 100 ul of water).

**Reconstitution Method:** 1. Centrifuge at 5,000xg for 5min.

2. Carefully open the tube and add 100ul of sterile water to dissolve the DNA.

3. Close the tube and incubate for 10 minutes at room temperature.

4. Briefly vortex the tube and then do a quick spin (less than 5000xg) to concentrate the liquid

at the bottom.

5. Store the suspended plasmid at -20°C. The DNA is stable for at least one year from date of

shipping when stored at -20°C.

**RefSeq:** NM 001014436.1

RefSeq Size: 2210 bp RefSeq ORF: 1293 bp



## HIP55 (DBNL) (NM\_001014436) Human Tagged Lenti ORF Clone - RC223992L3

 Locus ID:
 28988

 UniProt ID:
 Q9UJU6

 Cytogenetics:
 7p13

MW: 48.3 kDa

**Gene Summary:** Adapter protein that binds F-actin and DNM1, and thereby plays a role in receptor-mediated

endocytosis. Plays a role in the reorganization of the actin cytoskeleton, formation of cell projections, such as neurites, in neuron morphogenesis and synapse formation via its interaction with WASL and COBL. Does not bind G-actin and promote actin polymerization by itself. Required for the formation of organized podosome rosettes (By similarity). May act as a common effector of antigen receptor-signaling pathways in leukocytes. Acts as a key component of the immunological synapse that regulates T-cell activation by bridging TCRs and the actin cytoskeleton to gene activation and endocytic processes.[UniProtKB/Swiss-Prot

Function]