

Product datasheet for RC223959L4

TCF12 (NM_003205) Human Tagged Lenti ORF Clone

9620 Medical Center Drive, Ste 200 Rockville, MD 20850, US Phone: +1-888-267-4436 https://www.origene.com techsupport@origene.com EU: info-de@origene.com CN: techsupport@origene.cn

OriGene Technologies, Inc.

Product data:

Product Type: Expression Plasmids

Product Name: TCF12 (NM_003205) Human Tagged Lenti ORF Clone

Tag: mGFP Symbol: TCF12

Synonyms: bHLHb20; CRS3; HEB; HsT17266; HTF4; p64; TCF-12

Mammalian Cell Puromycin

Selection:

Vector: pLenti-C-mGFP-P2A-Puro (PS100093)


E. coli Selection: Chloramphenicol (34 ug/mL)

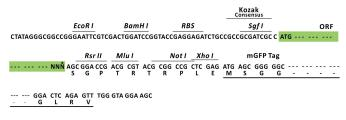
The ORF insert of this clone is exactly the same as(RC223959). **ORF Nucleotide**

Sequence:

Restriction Sites: Sgfl-RsrII

Cloning Scheme:





^{*} The last codon before the Stop codon of the ORF.

ACCN: NM_003205

ORF Size: 2046 bp





OTI Disclaimer:

Due to the inherent nature of this plasmid, standard methods to replicate additional amounts of DNA in E. coli are highly likely to result in mutations and/or rearrangements. Therefore, OriGene does not guarantee the capability to replicate this plasmid DNA. Additional amounts of DNA can be purchased from OriGene with batch-specific, full-sequence verification at a reduced cost. Please contact our customer care team at customercom or by calling 301.340.3188 option 3 for pricing and delivery.

The molecular sequence of this clone aligns with the gene accession number as a point of reference only. However, individual transcript sequences of the same gene can differ through naturally occurring variations (e.g. polymorphisms), each with its own valid existence. This clone is substantially in agreement with the reference, but a complete review of all prevailing variants is recommended prior to use. <u>More info</u>

OTI Annotation:

This clone was engineered to express the complete ORF with an expression tag. Expression varies depending on the nature of the gene.

Components:

The ORF clone is ion-exchange column purified and shipped in a 2D barcoded Matrix tube containing 10ug of transfection-ready, dried plasmid DNA (reconstitute with 100 ul of water).

Reconstitution Method:

- 1. Centrifuge at 5,000xg for 5min.
- 2. Carefully open the tube and add 100ul of sterile water to dissolve the DNA.
- 3. Close the tube and incubate for 10 minutes at room temperature.
- 4. Briefly vortex the tube and then do a quick spin (less than 5000xg) to concentrate the liquid at the bottom.
- 5. Store the suspended plasmid at -20°C. The DNA is stable for at least one year from date of shipping when stored at -20°C.

RefSeq: <u>NM 003205.3</u>

 RefSeq Size:
 4734 bp

 RefSeq ORF:
 2049 bp

 Locus ID:
 6938

 UniProt ID:
 Q99081

 Cytogenetics:
 15q21.3

Domains: HLH

Protein Families: Druggable Genome, Transcription Factors

MW: 72.8 kDa

Gene Summary: The protein encoded by this gene is a member of the basic helix-loop-helix (bHLH) E-protein

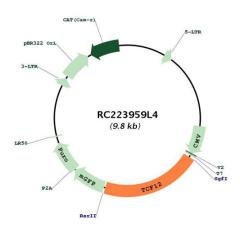
family that recognizes the consensus binding site (E-box) CANNTG. This encoded protein is expressed in many tissues, among them skeletal muscle, thymus, B- and T-cells, and may participate in regulating lineage-specific gene expression through the formation of

heterodimers with other bHLH E-proteins. Several alternatively spliced transcript variants of this gene have been described, but the full-length nature of some of these variants has not

been determined. [provided by RefSeq, Jul 2008]



Product images:



Circular map for RC223959L4