

Product datasheet for RC223826L2

OriGene Technologies, Inc.

9620 Medical Center Drive, Ste 200 Rockville, MD 20850, US Phone: +1-888-267-4436 https://www.origene.com techsupport@origene.com EU: info-de@origene.com CN: techsupport@origene.cn

CUX1 (NM_001913) Human Tagged Lenti ORF Clone

Product data:

Product Type: Expression Plasmids

Product Name: CUX1 (NM_001913) Human Tagged Lenti ORF Clone

Tag: mGFP Symbol: CUX1

Synonyms: CASP; CDP; CDP/Cut; CDP1; Clox; COY1; CUTL1; CUX; Cux/CDP; GDDI; GOLIM6; Nbla10317;

p75; p100; p110; p200

Mammalian Cell

Selection:

None

Vector:pLenti-C-mGFP (PS100071)E. coli Selection:Chloramphenicol (34 ug/mL)

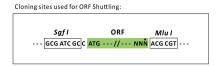
ORF Nucleotide

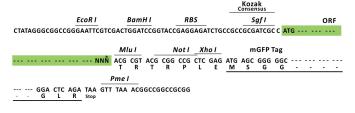
The ORF insert of this clone is exactly the same as(RC223826).

Sequence:

Restriction Sites: Sgfl-Mlul

Cloning Scheme:





^{*} The last codon before the Stop codon of the ORF.

ACCN: NM_001913 **ORF Size:** 2034 bp





CUX1 (NM_001913) Human Tagged Lenti ORF Clone - RC223826L2

OTI Disclaimer: The molecular sequence of this clone aligns with the gene accession number as a point of

reference only. However, individual transcript sequences of the same gene can differ through naturally occurring variations (e.g. polymorphisms), each with its own valid existence. This clone is substantially in agreement with the reference, but a complete review of all prevailing

variants is recommended prior to use. More info

OTI Annotation: This clone was engineered to express the complete ORF with an expression tag. Expression

varies depending on the nature of the gene.

Components: The ORF clone is ion-exchange column purified and shipped in a 2D barcoded Matrix tube

containing 10ug of transfection-ready, dried plasmid DNA (reconstitute with 100 ul of water).

Reconstitution Method: 1. Centrifuge at 5,000xg for 5min.

2. Carefully open the tube and add 100ul of sterile water to dissolve the DNA.

3. Close the tube and incubate for 10 minutes at room temperature.

4. Briefly vortex the tube and then do a quick spin (less than 5000xg) to concentrate the liquid

at the bottom.

5. Store the suspended plasmid at -20°C. The DNA is stable for at least one year from date of

shipping when stored at -20°C.

RefSeq: <u>NM 001913.2</u>

 RefSeq Size:
 2942 bp

 RefSeq ORF:
 2037 bp

 Locus ID:
 1523

 UniProt ID:
 013948

Cytogenetics: 7q22.1

Protein Families: Transcription Factors, Transmembrane

MW: 77.3 kDa

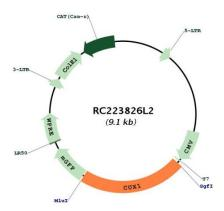
Gene Summary: The protein encoded by this gene is a member of the homeodomain family of DNA binding

proteins. It may regulate gene expression, morphogenesis, and differentiation and it may also

play a role in the cell cycle progession. Several alternatively spliced transcript variants encoding different isoforms have been identified. [provided by RefSeq, Feb 2011]



Product images:



Circular map for RC223826L2