

Product datasheet for RC223470L2

OriGene Technologies, Inc.

9620 Medical Center Drive, Ste 200 Rockville, MD 20850, US Phone: +1-888-267-4436 https://www.origene.com techsupport@origene.com EU: info-de@origene.com CN: techsupport@origene.cn

Nogo A (RTN4) (NM_020532) Human Tagged Lenti ORF Clone

Product data:

Product Type: Expression Plasmids

Product Name: Nogo A (RTN4) (NM_020532) Human Tagged Lenti ORF Clone

Tag: mGFP Symbol: Nogo A

Synonyms: ASY; Nbla00271; Nbla10545; NI220/250; NOGO; NSP; NSP-CL; RTN-X; RTN4-A; RTN4-B1; RTN4-

B2; RTN4-C

Mammalian Cell

Selection:

None

Vector:pLenti-C-mGFP (PS100071)E. coli Selection:Chloramphenicol (34 ug/mL)

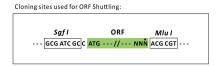
ORF Nucleotide

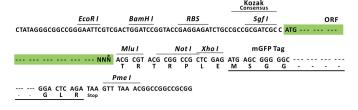
The ORF insert of this clone is exactly the same as(RC223470).

Sequence:

Restriction Sites: Sgfl-Mlul

Cloning Scheme:





^{*} The last codon before the Stop codon of the ORF.

ACCN: NM_020532 **ORF Size:** 3576 bp



Nogo A (RTN4) (NM_020532) Human Tagged Lenti ORF Clone - RC223470L2

OTI Disclaimer: The molecular sequence of this clone aligns with the gene accession number as a point of

reference only. However, individual transcript sequences of the same gene can differ through naturally occurring variations (e.g. polymorphisms), each with its own valid existence. This clone is substantially in agreement with the reference, but a complete review of all prevailing

variants is recommended prior to use. More info

OTI Annotation: This clone was engineered to express the complete ORF with an expression tag. Expression

varies depending on the nature of the gene.

Components: The ORF clone is ion-exchange column purified and shipped in a 2D barcoded Matrix tube

containing 10ug of transfection-ready, dried plasmid DNA (reconstitute with 100 ul of water).

Reconstitution Method: 1. Centrifuge at 5,000xg for 5min.

2. Carefully open the tube and add 100ul of sterile water to dissolve the DNA.

3. Close the tube and incubate for 10 minutes at room temperature.

4. Briefly vortex the tube and then do a quick spin (less than 5000xg) to concentrate the liquid

at the bottom.

5. Store the suspended plasmid at -20°C. The DNA is stable for at least one year from date of

shipping when stored at -20°C.

RefSeq: <u>NM 020532.4</u>

 RefSeq Size:
 4871 bp

 RefSeq ORF:
 3579 bp

 Locus ID:
 57142

 UniProt ID:
 Q9NQC3

Cytogenetics: 2p16.1

Domains: Reticulon

Protein Families: Transmembrane

MW: 129.8 kDa

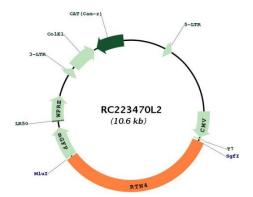
Gene Summary: This gene belongs to the family of reticulon encoding genes. Reticulons are associated with

the endoplasmic reticulum, and are involved in neuroendocrine secretion or in membrane trafficking in neuroendocrine cells. The product of this gene is a potent neurite outgrowth inhibitor which may also help block the regeneration of the central nervous system in higher vertebrates. Alternatively spliced transcript variants derived both from differential splicing and differential promoter usage and encoding different isoforms have been identified.

[provided by RefSeq, Jul 2008]



Product images:



Circular map for RC223470L2