

Product datasheet for RC223428

OriGene Technologies, Inc.

9620 Medical Center Drive, Ste 200 Rockville, MD 20850, US Phone: +1-888-267-4436 https://www.origene.com techsupport@origene.com EU: info-de@origene.com CN: techsupport@origene.cn

PTPN20B (PTPN20) (NM_001042365) Human Tagged ORF Clone

Product data:

Product Type: Expression Plasmids

Product Name: PTPN20B (PTPN20) (NM_001042365) Human Tagged ORF Clone

Tag: Myc-DDK Symbol: PTPN20

Synonyms: bA42B19.1; bA142I17.1; CT126; PTPN20A; PTPN20B

Vector:pCMV6-Entry (PS100001)E. coli Selection:Kanamycin (25 ug/mL)

Cell Selection: Neomycin

ORF Nucleotide >RC223428 representing NM_001042365
Sequence: Red=Cloning site Blue=ORF Green=Tags(s)

TTTTGTAATACGACTCACTATAGGGCCGGCCGGGAATTCGTCGACTGGATCCGGTACCGAGGAGATCTGCC

GCCGCGATCGCC

ATGTGGACAGCCAGAGGCCCCTTCAGAAGAGACAGGTGGAGCAGTGAGGATGAGGAGGCTGCAGGGCCATCACAGGCTCTCACCTTCTCAACATCATGGATATAGTGGCCCAAATGAGAGAACAACGTT

CTGGCATGGTTCAAACGAAGGAGCAGTATCACTTTTGTTACGATATTGTGCT

ACGCGTACGCGGCCGCTCGAGCAGAAACTCATCTCAGAAGAGGATCTGGCAGCAAATGATATCCTGGATT

ACAAGGATGACGACGATAAGGTTTAA

Protein Sequence: >RC223428 representing NM_001042365

Red=Cloning site Green=Tags(s)

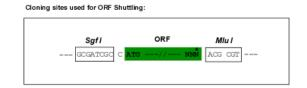
MWTARGPFRRDRWSSEDEEAAGPSQALSPLLSVQHHGYSGPNERTTFWHGSNEGAVSLLLRYCA

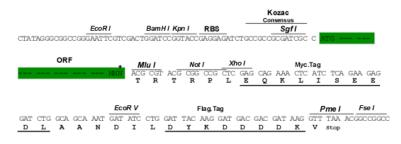
TRTRPLEQKLISEEDLAANDILDYKDDDDK**V**

Restriction Sites: Sgfl-Mlul



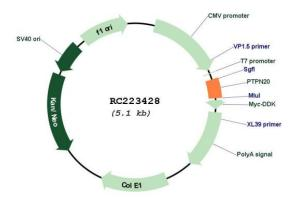
Cloning Scheme:





^{*} The last codon before the Stop codon of the ORF

Plasmid Map:



ACCN: NM_001042365

ORF Size: 192 bp



PTPN20B (PTPN20) (NM_001042365) Human Tagged ORF Clone - RC223428

OTI Disclaimer: The molecular sequence of this clone aligns with the gene accession number as a point of

reference only. However, individual transcript sequences of the same gene can differ through naturally occurring variations (e.g. polymorphisms), each with its own valid existence. This clone is substantially in agreement with the reference, but a complete review of all prevailing

variants is recommended prior to use. More info

OTI Annotation: This clone was engineered to express the complete ORF with an expression tag. Expression

varies depending on the nature of the gene.

Components: The ORF clone is ion-exchange column purified and shipped in a 2D barcoded Matrix tube

containing 10ug of transfection-ready, dried plasmid DNA (reconstitute with 100 ul of water).

Reconstitution Method: 1. Centrifuge at 5,000xg for 5min.

2. Carefully open the tube and add 100ul of sterile water to dissolve the DNA.

3. Close the tube and incubate for 10 minutes at room temperature.

4. Briefly vortex the tube and then do a quick spin (less than 5000xg) to concentrate the liquid

at the bottom.

5. Store the suspended plasmid at -20°C. The DNA is stable for at least one year from date of

shipping when stored at -20°C.

RefSeq: <u>NM 001042365.3</u>

RefSeq Size: 1885 bp
RefSeq ORF: 195 bp
Locus ID: 26095
Cytogenetics: 10q11.22

Protein Families: Druggable Genome, Phosphatase

MW: 7 kDa

Gene Summary: The product of this gene belongs to the family of classical tyrosine-specific protein tyrosine

phosphatases. Many protein tyrosine phosphatases have been shown to regulate

fundamental cellular processes. The encoded protein appears to be targeted to sites of actin polymerization. A pseudogene of this gene has been defined on chromosome 10. Alternative

splicing results in multiple transcript variants. [provided by RefSeq, Apr 2014]