

Product datasheet for RC223408L1

9620 Medical Center Drive, Ste 200 Rockville, MD 20850, US Phone: +1-888-267-4436 https://www.origene.com techsupport@origene.com EU: info-de@origene.com

CN: techsupport@origene.cn

OriGene Technologies, Inc.

UGT2B10 (NM_001075) Human Tagged Lenti ORF Clone

Product data:

Product Type: Expression Plasmids

Product Name: UGT2B10 (NM_001075) Human Tagged Lenti ORF Clone

Tag:Myc-DDKSymbol:UGT2B10

Synonyms: UDPGT2B10

Mammalian Cell None

Selection:

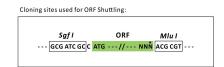
Vector:pLenti-C-Myc-DDK (PS100064)E. coli Selection:Chloramphenicol (34 ug/mL)

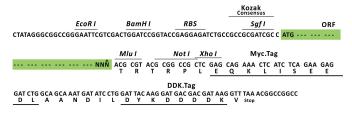
ORF Nucleotide The ORF insert of this clone is exactly the same as(RC223408).

Sequence:

Restriction Sites: Sgfl-Mlul

Cloning Scheme:





^{*} The last codon before the Stop codon of the ORF.

ACCN: NM_001075

ORF Size: 1584 bp





UGT2B10 (NM_001075) Human Tagged Lenti ORF Clone - RC223408L1

OTI Disclaimer: The molecular sequence of this clone aligns with the gene accession number as a point of

reference only. However, individual transcript sequences of the same gene can differ through naturally occurring variations (e.g. polymorphisms), each with its own valid existence. This clone is substantially in agreement with the reference, but a complete review of all prevailing

variants is recommended prior to use. More info

OTI Annotation: This clone was engineered to express the complete ORF with an expression tag. Expression

varies depending on the nature of the gene.

Components: The ORF clone is ion-exchange column purified and shipped in a 2D barcoded Matrix tube

containing 10ug of transfection-ready, dried plasmid DNA (reconstitute with 100 ul of water).

Reconstitution Method: 1. Centrifuge at 5,000xg for 5min.

2. Carefully open the tube and add 100ul of sterile water to dissolve the DNA.

3. Close the tube and incubate for 10 minutes at room temperature.

4. Briefly vortex the tube and then do a quick spin (less than 5000xg) to concentrate the liquid

at the bottom.

5. Store the suspended plasmid at -20°C. The DNA is stable for at least one year from date of

shipping when stored at -20°C.

RefSeq: <u>NM 001075.2</u>

 RefSeq Size:
 1620 bp

 RefSeq ORF:
 1587 bp

 Locus ID:
 7365

 UniProt ID:
 P36537

Cytogenetics: 4q13.2

Protein Pathways:

Protein Families: Transmembrane

Androgen and estrogen metabolism, Ascorbate and aldarate metabolism, Drug metabolism - cytochrome P450, Drug metabolism - other enzymes, Metabolic pathways, Metabolism of

xenobiotics by cytochrome P450, Pentose and glucuronate interconversions, Porphyrin and

chlorophyll metabolism, Retinol metabolism, Starch and sucrose metabolism

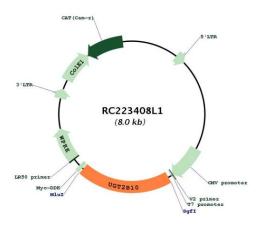
MW: 60.6 kDa

Gene Summary: UDPGT is of major importance in the conjugation and subsequent elimination of potentially

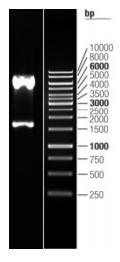
toxic xenobiotics and endogenous compounds.[UniProtKB/Swiss-Prot Function]



Product images:



Circular map for RC223408L1



Double digestion of RC223408L1 using Sgfl and Mlul $\,$