

Product datasheet for RC223402

FGF5 (NM_004464) Human Tagged ORF Clone

Product data:

Product Type: Expression Plasmids

Product Name: FGF5 (NM_004464) Human Tagged ORF Clone

Tag: Myc-DDK

Symbol: FGF5

Synonyms: HBGF-5; Smag-82; TCMGLY

Mammalian Cell Neomycin

Selection:

Vector:pCMV6-Entry (PS100001)E. coli Selection:Kanamycin (25 ug/mL)

ORF Nucleotide >RC223402 representing NM_004464

Sequence: Red=Cloning site Blue=ORF Green=Tags(s)

TTTTGTAATACGACTCACTATAGGGCGGCCGGGAATTCGTCGACTGGATCCGGTACCGAGGAGATCTGCC

GCCGCGATCGCC

ATGAGCTTGTCCTCCTCCTCCTCTTCTTCAGCCACCTGATCCTCAGCGGCCTGGGCTCACGGGGAGA
AGCGTCTCGCCCCCAAAGGGCAACCCGGACCCGCTGCCACTGATAGGAACCCTAGAGGCTCCAGCAGCAG
ACAGAGCAGTAGCGCTATGTCTTCCTCTTCTGCCTCCTCCCCCGCAGCTTCTCTGGGCAGCCAA
GGAAGTGGCTTGGAGCAGGAGCAGTTTCCAGTGGAGCCCCTCGGGGCGCCGGACCGGCAGCCTCTACTGCA
GAGTGGGCATCGGTTTCCATCTGCAGATCTACCCGGATGGCAAAGTCAATGGATCCCACGAAGCCAATAT
GTTAAGTGTTTTGGAAATATTTGCTGTGTCTCAGGGGATTGTAGGAATACGAGGAGTTTTCAGCAACAAA
TTTTTAGCGATGTCAAAAAAAAGGAAAACTCCATGCAAGTGCCAAGTTCACAGATGACTGCAAGTTCAGGG
AGCGTTTTCAAGAAAATAGCTATAATACCTATGCCTCAGCAATACATAGAACTGAAAAAAACAGGGCGGGA
GTGGTATGTGGCCCTGAATAAAAAGAGGAAAAGCCAAACGAGGGTGCAGCCCCCGGGTTAAACCCCAGCAT
ATCTCTACCCATTTTCTGCCAAGATTCAAGCCAAAGATTCCCCTTTCTGCACCTCGGAAAAAATACCAA
CTCAGTGAAATACAGACTCAAGTTTCGCTTTGGA

ACGCGTACGCGGCCGCTCGAGCAGAAACTCATCTCAGAAGAGGATCTGGCAGCAAATGATATCCTGGATTACAAGGATGACGACGATAAGGTTTAA



OriGene Technologies, Inc. 9620 Medical Center Drive, Ste 200

CN: techsupport@origene.cn

Rockville, MD 20850, US Phone: +1-888-267-4436 https://www.origene.com techsupport@origene.com EU: info-de@origene.com Protein Sequence: >RC223402 representing NM_004464

Red=Cloning site Green=Tags(s)

MSLSFLLLLFFSHLILSAWAHGEKRLAPKGQPGPAATDRNPRGSSSRQSSSSAMSSSSASSSPAASLGSQ GSGLEQSSFQWSPSGRRTGSLYCRVGIGFHLQIYPDGKVNGSHEANMLSVLEIFAVSQGIVGIRGVFSNK FLAMSKKGKLHASAKFTDDCKFRERFQENSYNTYASAIHRTEKTGREWYVALNKRGKAKRGCSPRVKPQH ISTHFLPRFKQSEQPELSFTVTVPEKKKPPSPIKPKIPLSAPRKNTNSVKYRLKFRFG

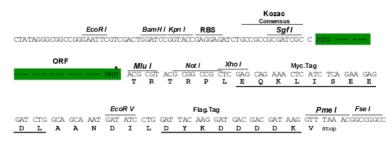
TRTRPLEQKLISEEDLAANDILDYKDDDDKV

Chromatograms: https://cdn.origene.com/chromatograms/mk6113 b05.zip

Restriction Sites: Sgfl-Mlul

Cloning Scheme:





^{*} The last codon before the Stop codon of the ORF

ACCN: NM_004464

ORF Size: 804 bp

OTI Disclaimer: The molecular sequence of this clone aligns with the gene accession number as a point of

reference only. However, individual transcript sequences of the same gene can differ through naturally occurring variations (e.g. polymorphisms), each with its own valid existence. This clone is substantially in agreement with the reference, but a complete review of all prevailing

variants is recommended prior to use. More info

OTI Annotation: This clone was engineered to express the complete ORF with an expression tag. Expression

varies depending on the nature of the gene.

Components: The ORF clone is ion-exchange column purified and shipped in a 2D barcoded Matrix tube

containing 10ug of transfection-ready, dried plasmid DNA (reconstitute with 100 ul of water).



Reconstitution Method: 1. Centrifuge at 5,000xg for 5min.

2. Carefully open the tube and add 100ul of sterile water to dissolve the DNA.

3. Close the tube and incubate for 10 minutes at room temperature.

4. Briefly vortex the tube and then do a quick spin (less than 5000xg) to concentrate the liquid

at the bottom.

5. Store the suspended plasmid at -20°C. The DNA is stable for at least one year from date of

shipping when stored at -20°C.

RefSeq: <u>NM 004464.3</u>, <u>NP 004455.2</u>

RefSeq Size: 5399 bp **RefSeq ORF:** 807 bp

 Locus ID:
 2250

 UniProt ID:
 P12034

 Cytogenetics:
 4q21.21

 Domains:
 FGF

Protein Families: Druggable Genome, Secreted Protein

Protein Pathways: MAPK signaling pathway, Melanoma, Pathways in cancer, Regulation of actin cytoskeleton

MW: 29.55 kDa

Gene Summary: The protein encoded by this gene is a member of the fibroblast growth factor (FGF) family.

FGF family members possess broad mitogenic and cell survival activities, and are involved in

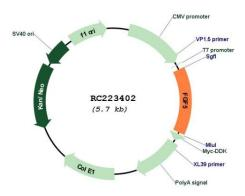
a variety of biological processes, including embryonic development, cell growth,

morphogenesis, tissue repair, tumor growth and invasion. This gene was identified as an oncogene, which confers transforming potential when transfected into mammalian cells. Targeted disruption of the homolog of this gene in mouse resulted in the phenotype of abnormally long hair, which suggested a function as an inhibitor of hair elongation. Alternatively spliced transcript variants encoding different isoforms have been identified.

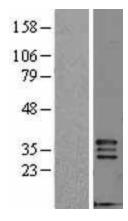
[provided by RefSeq, Jul 2008]



Product images:



Circular map for RC223402



Western blot validation of overexpression lysate (Cat# [LY401420]) using anti-DDK antibody (Cat# [TA50011-100]). Left: Cell lysates from untransfected HEK293T cells; Right: Cell lysates from HEK293T cells transfected with RC223402 using transfection reagent MegaTran 2.0 (Cat# [TT210002]).