

Product datasheet for RC222957L1

THAP1 (NM_199003) Human Tagged Lenti ORF Clone

Product data:

Product Type: Expression Plasmids

Product Name: THAP1 (NM_199003) Human Tagged Lenti ORF Clone

Tag: Myc-DDK
Symbol: THAP1
Synonyms: DYT6

Mammalian Cell None

Selection:

Vector:pLenti-C-Myc-DDK (PS100064)E. coli Selection:Chloramphenicol (34 ug/mL)

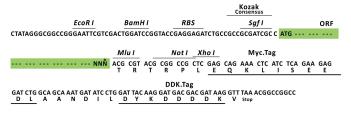
ORF Nucleotide The ORF insert of this clone is exactly the same as(RC222957).

Sequence:

Restriction Sites: Sgfl-Mlul

Cloning Scheme:





^{*} The last codon before the Stop codon of the ORF.

ACCN: NM_199003

ORF Size: 159 bp



OriGene Technologies, Inc. 9620 Medical Center Drive, Ste 200

CN: techsupport@origene.cn

Rockville, MD 20850, US Phone: +1-888-267-4436 https://www.origene.com techsupport@origene.com EU: info-de@origene.com



THAP1 (NM_199003) Human Tagged Lenti ORF Clone - RC222957L1

OTI Disclaimer: The molecular sequence of this clone aligns with the gene accession number as a point of

reference only. However, individual transcript sequences of the same gene can differ through naturally occurring variations (e.g. polymorphisms), each with its own valid existence. This clone is substantially in agreement with the reference, but a complete review of all prevailing

variants is recommended prior to use. More info

OTI Annotation: This clone was engineered to express the complete ORF with an expression tag. Expression

varies depending on the nature of the gene.

Components: The ORF clone is ion-exchange column purified and shipped in a 2D barcoded Matrix tube

containing 10ug of transfection-ready, dried plasmid DNA (reconstitute with 100 ul of water).

Reconstitution Method: 1. Centrifuge at 5,000xg for 5min.

2. Carefully open the tube and add 100ul of sterile water to dissolve the DNA.

3. Close the tube and incubate for 10 minutes at room temperature.

4. Briefly vortex the tube and then do a quick spin (less than 5000xg) to concentrate the liquid

at the bottom.

5. Store the suspended plasmid at -20°C. The DNA is stable for at least one year from date of

shipping when stored at -20°C.

RefSeq: <u>NM 199003.1, NP 945354.1</u>

RefSeq Size: 1993 bp
RefSeq ORF: 162 bp
Locus ID: 55145
UniProt ID: Q9NVV9
Cytogenetics: 8p11.21

MW: 6.3 kDa

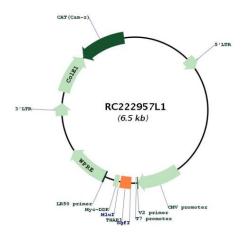
Gene Summary: The protein encoded by this gene contains a THAP domain, a conserved DNA-binding

domain. This protein colocalizes with the apoptosis response protein PAWR/PAR-4 in promyelocytic leukemia (PML) nuclear bodies, and functions as a proapoptotic factor that links PAWR to PML nuclear bodies. Alternatively spliced transcript variants encoding distinct

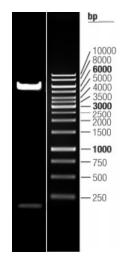
isoforms have been observed. [provided by RefSeq, Jul 2008]



Product images:



Circular map for RC222957L1



Double digestion of RC222957L1 using Sgfl and Mlul