

Product datasheet for RC222953L1

9620 Medical Center Drive, Ste 200 Rockville, MD 20850, US Phone: +1-888-267-4436 https://www.origene.com

OriGene Technologies, Inc.

techsupport@origene.com EU: info-de@origene.com CN: techsupport@origene.cn

CYP27A1 (NM_000784) Human Tagged Lenti ORF Clone

Product data:

Product Type: Expression Plasmids

Product Name: CYP27A1 (NM_000784) Human Tagged Lenti ORF Clone

Tag: Myc-DDK
Symbol: CYP27A1

Synonyms: CP27; CTX; CYP27

Mammalian Cell None

Selection:

Vector:pLenti-C-Myc-DDK (PS100064)E. coli Selection:Chloramphenicol (34 ug/mL)

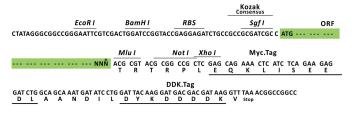
ORF Nucleotide The ORF insert of this clone is exactly the same as(RC222953).

Sequence:

Restriction Sites: Sgfl-Mlul

Cloning Scheme:





^{*} The last codon before the Stop codon of the ORF.

ACCN: NM_000784

ORF Size: 1593 bp





CYP27A1 (NM_000784) Human Tagged Lenti ORF Clone - RC222953L1

OTI Disclaimer: The molecular sequence of this clone aligns with the gene accession number as a point of

reference only. However, individual transcript sequences of the same gene can differ through naturally occurring variations (e.g. polymorphisms), each with its own valid existence. This clone is substantially in agreement with the reference, but a complete review of all prevailing

variants is recommended prior to use. More info

OTI Annotation: This clone was engineered to express the complete ORF with an expression tag. Expression

varies depending on the nature of the gene.

Components: The ORF clone is ion-exchange column purified and shipped in a 2D barcoded Matrix tube

containing 10ug of transfection-ready, dried plasmid DNA (reconstitute with 100 ul of water).

Reconstitution Method: 1. Centrifuge at 5,000xg for 5min.

2. Carefully open the tube and add 100ul of sterile water to dissolve the DNA.

3. Close the tube and incubate for 10 minutes at room temperature.

4. Briefly vortex the tube and then do a quick spin (less than 5000xg) to concentrate the liquid

at the bottom.

5. Store the suspended plasmid at -20°C. The DNA is stable for at least one year from date of

shipping when stored at -20°C.

RefSeq: <u>NM 000784.2</u>

 RefSeq Size:
 2059 bp

 RefSeq ORF:
 1596 bp

 Locus ID:
 1593

 UniProt ID:
 Q02318

Cytogenetics: 2q35

Domains: p450

Protein Families: Druggable Genome, P450

Protein Pathways: Metabolic pathways, PPAR signaling pathway, Primary bile acid biosynthesis

MW: 60.26 kDa

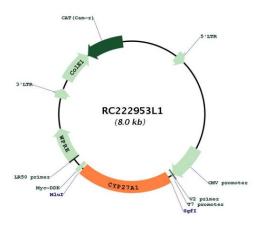
Gene Summary: This gene encodes a member of the cytochrome P450 superfamily of enzymes. The

cytochrome P450 proteins are monooxygenases which catalyze many reactions involved in drug metabolism and synthesis of cholesterol, steroids and other lipids. This mitochondrial protein oxidizes cholesterol intermediates as part of the bile synthesis pathway. Since the conversion of cholesterol to bile acids is the major route for removing cholesterol from the body, this protein is important for overall cholesterol homeostasis. Mutations in this gene cause cerebrotendinous xanthomatosis, a rare autosomal recessive lipid storage disease.

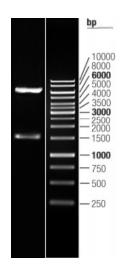
[provided by RefSeq, Jul 2008]



Product images:



Circular map for RC222953L1



Double digestion of RC222953L1 using Sgfl and Mlul