

## **Product datasheet for RC222721L2**

#### 9620 Medical Center Drive, Ste 200 Rockville, MD 20850, US Phone: +1-888-267-4436 https://www.origene.com techsupport@origene.com EU: info-de@origene.com CN: techsupport@origene.cn

OriGene Technologies, Inc.

### HOXA1 (NM\_153620) Human Tagged Lenti ORF Clone

#### **Product data:**

**Product Type:** Expression Plasmids

Product Name: HOXA1 (NM\_153620) Human Tagged Lenti ORF Clone

Tag: mGFP Symbol: HOXA1

Synonyms: BSAS; HOX1; HOX1F

Mammalian Cell None

Selection:

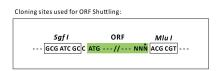
Vector:pLenti-C-mGFP (PS100071)E. coli Selection:Chloramphenicol (34 ug/mL)

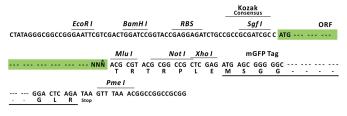
ORF Nucleotide The ORF insert of this clone is exactly the same as(RC222721).

Sequence:

**Restriction Sites:** Sgfl-Mlul

**Cloning Scheme:** 





<sup>\*</sup> The last codon before the Stop codon of the ORF.

**ACCN:** NM\_153620

ORF Size: 331 bp





#### HOXA1 (NM\_153620) Human Tagged Lenti ORF Clone - RC222721L2

**OTI Disclaimer:** The molecular sequence of this clone aligns with the gene accession number as a point of

reference only. However, individual transcript sequences of the same gene can differ through naturally occurring variations (e.g. polymorphisms), each with its own valid existence. This clone is substantially in agreement with the reference, but a complete review of all prevailing

variants is recommended prior to use. More info

**OTI Annotation:** This clone was engineered to express the complete ORF with an expression tag. Expression

varies depending on the nature of the gene.

**Components:** The ORF clone is ion-exchange column purified and shipped in a 2D barcoded Matrix tube

containing 10ug of transfection-ready, dried plasmid DNA (reconstitute with 100 ul of water).

**Reconstitution Method:** 1. Centrifuge at 5,000xg for 5min.

2. Carefully open the tube and add 100ul of sterile water to dissolve the DNA.

3. Close the tube and incubate for 10 minutes at room temperature.

4. Briefly vortex the tube and then do a quick spin (less than 5000xg) to concentrate the liquid

at the bottom.

5. Store the suspended plasmid at -20°C. The DNA is stable for at least one year from date of

shipping when stored at -20°C.

**RefSeq:** <u>NM 153620.2</u>

RefSeq Size: 2358 bp RefSeq ORF: 414 bp

Locus ID: 3198

 UniProt ID:
 P49639

 Cytogenetics:
 7p15.2

**Protein Families:** Druggable Genome, Transcription Factors

**MW:** 14.6 kDa

**Gene Summary:** In vertebrates, the genes encoding the class of transcription factors called homeobox genes

are found in clusters named A, B, C, and D on four separate chromosomes. Expression of these proteins is spatially and temporally regulated during embryonic development. This gene is part of the A cluster on chromosome 7 and encodes a DNA-binding transcription factor which may regulate gene expression, morphogenesis, and differentiation. The encoded protein may be involved in the placement of hindbrain segments in the proper location along

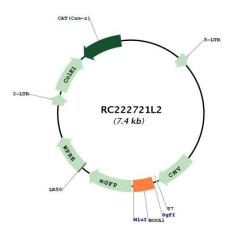
the anterior-posterior axis during development. Two transcript variants encoding two

different isoforms have been found for this gene, with only one of the isoforms containing the

homeodomain region. [provided by RefSeq, Jul 2008]



# **Product images:**



Circular map for RC222721L2