

## **Product datasheet for RC222467L3**

### OriGene Technologies, Inc.

9620 Medical Center Drive, Ste 200 Rockville, MD 20850, US Phone: +1-888-267-4436 https://www.origene.com techsupport@origene.com EU: info-de@origene.com CN: techsupport@origene.cn

# OR10V1 (NM\_001005324) Human Tagged Lenti ORF Clone

#### **Product data:**

**Product Type:** Expression Plasmids

Product Name: OR10V1 (NM\_001005324) Human Tagged Lenti ORF Clone

Tag:Myc-DDKSymbol:OR10V1Synonyms:OR11-256

Selection:

**Mammalian Cell** 

Puromycin

**Vector:** pLenti-C-Myc-DDK-P2A-Puro (PS100092)

E. coli Selection: Chloramphenicol (34 ug/mL)

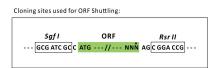
ORF Nucleotide The ORF

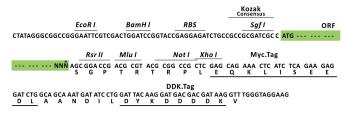
Sequence:

The ORF insert of this clone is exactly the same as(RC222467).

**Restriction Sites:** Sgfl-Rsrll

**Cloning Scheme:** 





st The last codon before the Stop codon of the ORF.

**ACCN:** NM\_001005324

ORF Size: 927 bp





#### OR10V1 (NM\_001005324) Human Tagged Lenti ORF Clone - RC222467L3

**OTI Disclaimer:** The molecular sequence of this clone aligns with the gene accession number as a point of

reference only. However, individual transcript sequences of the same gene can differ through naturally occurring variations (e.g. polymorphisms), each with its own valid existence. This clone is substantially in agreement with the reference, but a complete review of all prevailing

variants is recommended prior to use. More info

**OTI Annotation:** This clone was engineered to express the complete ORF with an expression tag. Expression

varies depending on the nature of the gene.

**Components:** The ORF clone is ion-exchange column purified and shipped in a 2D barcoded Matrix tube

containing 10ug of transfection-ready, dried plasmid DNA (reconstitute with 100 ul of water).

**Reconstitution Method:** 1. Centrifuge at 5,000xg for 5min.

2. Carefully open the tube and add 100ul of sterile water to dissolve the DNA.

3. Close the tube and incubate for 10 minutes at room temperature.

4. Briefly vortex the tube and then do a quick spin (less than 5000xg) to concentrate the liquid

at the bottom.

5. Store the suspended plasmid at -20°C. The DNA is stable for at least one year from date of

shipping when stored at -20°C.

**RefSeq:** <u>NM 001005324.1</u>, <u>NP 001005324.1</u>

 RefSeq Size:
 930 bp

 RefSeq ORF:
 930 bp

 Locus ID:
 390201

 UniProt ID:
 Q8NGI7

 Cytogenetics:
 11q12.1

**Protein Families:** Transmembrane

**Protein Pathways:** Olfactory transduction

MW: 34.6 kDa

**Gene Summary:** Olfactory receptors interact with odorant molecules in the nose, to initiate a neuronal

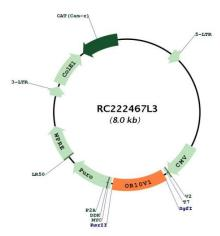
response that triggers the perception of a smell. The olfactory receptor proteins are members of a large family of G-protein-coupled receptors (GPCR) arising from single coding-

exon genes. Olfactory receptors share a 7-transmembrane domain structure with many

neurotransmitter and hormone receptors and are responsible for the recognition and G protein-mediated transduction of odorant signals. The olfactory receptor gene family is the largest in the genome. The nomenclature assigned to the olfactory receptor genes and proteins for this organism is independent of other organisms. [provided by RefSeq, Jul 2008]



# **Product images:**



Circular map for RC222467L3