

Product datasheet for RC222116L1

9620 Medical Center Drive, Ste 200 Rockville, MD 20850, US Phone: +1-888-267-4436 https://www.origene.com

OriGene Technologies, Inc.

Phone: +1-888-267-4436 https://www.origene.com techsupport@origene.com EU: info-de@origene.com CN: techsupport@origene.cn

SLC22A13 (NM_004256) Human Tagged Lenti ORF Clone

Product data:

Product Type: Expression Plasmids

Product Name: SLC22A13 (NM_004256) Human Tagged Lenti ORF Clone

Tag: Myc-DDK
Symbol: SLC22A13

Synonyms: OAT10; OCTL1; OCTL3; ORCTL-3; ORCTL3

Mammalian Cell None

Selection:

Vector:pLenti-C-Myc-DDK (PS100064)E. coli Selection:Chloramphenicol (34 ug/mL)

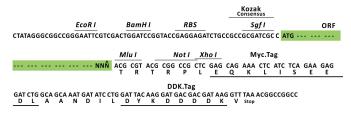
ORF Nucleotide The ORF insert of this clone is exactly the same as(RC222116).

Sequence:

Restriction Sites: Sgfl-Mlul

Cloning Scheme:





^{*} The last codon before the Stop codon of the ORF

ACCN: NM_004256

ORF Size: 1653 bp





SLC22A13 (NM_004256) Human Tagged Lenti ORF Clone - RC222116L1

OTI Disclaimer: The molecular sequence of this clone aligns with the gene accession number as a point of

reference only. However, individual transcript sequences of the same gene can differ through naturally occurring variations (e.g. polymorphisms), each with its own valid existence. This clone is substantially in agreement with the reference, but a complete review of all prevailing

variants is recommended prior to use. More info

OTI Annotation: This clone was engineered to express the complete ORF with an expression tag. Expression

varies depending on the nature of the gene.

Components: The ORF clone is ion-exchange column purified and shipped in a 2D barcoded Matrix tube

containing 10ug of transfection-ready, dried plasmid DNA (reconstitute with 100 ul of water).

Reconstitution Method: 1. Centrifuge at 5,000xg for 5min.

2. Carefully open the tube and add 100ul of sterile water to dissolve the DNA.

3. Close the tube and incubate for 10 minutes at room temperature.

4. Briefly vortex the tube and then do a quick spin (less than 5000xg) to concentrate the liquid

at the bottom.

5. Store the suspended plasmid at -20°C. The DNA is stable for at least one year from date of

shipping when stored at -20°C.

RefSeq: <u>NM 004256.1</u>

 RefSeq Size:
 2527 bp

 RefSeq ORF:
 1656 bp

 Locus ID:
 9390

 UniProt ID:
 09Y226

Cytogenetics: 3p22.2

Protein Families: Transmembrane

MW: 60.7 kDa

Gene Summary: This gene encodes a member of the organic-cation transporter family. It is located in a gene

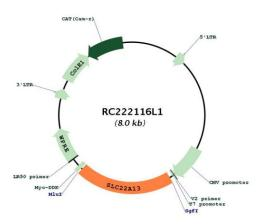
cluster with another member of the family, organic cation transporter like 4. The encoded protein is a transmembrane protein involved in the transport of small molecules. This protein

can function to mediate urate uptake and is a high affinity nicotinate exchanger in the

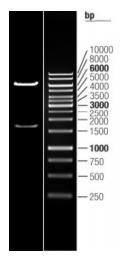
kidneys and the intestine. [provided by RefSeq, Sep 2008]



Product images:



Circular map for RC222116L1



Double digestion of RC222116L1 using Sgfl and Mlul