

Product datasheet for RC221837L4

OriGene Technologies, Inc.

9620 Medical Center Drive, Ste 200 Rockville, MD 20850, US Phone: +1-888-267-4436 https://www.origene.com techsupport@origene.com EU: info-de@origene.com CN: techsupport@origene.cn

DGAT2L3 (AWAT1) (NM_001013579) Human Tagged Lenti ORF Clone

Product data:

Product Type: Expression Plasmids

Product Name: DGAT2L3 (AWAT1) (NM_001013579) Human Tagged Lenti ORF Clone

Tag: mGFP

Symbol: DGAT2L3

Synonyms: DGA2; DGAT2L3

Mammalian Cell

Selection:

Puromycin

Vector: pLenti-C-mGFP-P2A-Puro (PS100093)

E. coli Selection: Chloramphenicol (34 ug/mL)


ORF Nucleotide

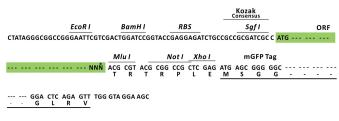
The ORF insert of this clone is exactly the same as(RC221837).

Sequence:

Restriction Sites: Sgfl-Mlul

Cloning Scheme:





^{*} The last codon before the Stop codon of the ORF

ACCN: NM_001013579

ORF Size: 984 bp





DGAT2L3 (AWAT1) (NM_001013579) Human Tagged Lenti ORF Clone - RC221837L4

OTI Disclaimer: The molecular sequence of this clone aligns with the gene accession number as a point of

reference only. However, individual transcript sequences of the same gene can differ through naturally occurring variations (e.g. polymorphisms), each with its own valid existence. This clone is substantially in agreement with the reference, but a complete review of all prevailing

variants is recommended prior to use. More info

OTI Annotation: This clone was engineered to express the complete ORF with an expression tag. Expression

varies depending on the nature of the gene.

Components: The ORF clone is ion-exchange column purified and shipped in a 2D barcoded Matrix tube

containing 10ug of transfection-ready, dried plasmid DNA (reconstitute with 100 ul of water).

Reconstitution Method: 1. Centrifuge at 5,000xg for 5min.

2. Carefully open the tube and add 100ul of sterile water to dissolve the DNA.

3. Close the tube and incubate for 10 minutes at room temperature.

4. Briefly vortex the tube and then do a quick spin (less than 5000xg) to concentrate the liquid

at the bottom.

5. Store the suspended plasmid at -20°C. The DNA is stable for at least one year from date of

shipping when stored at -20°C.

RefSeq: <u>NM 001013579.1</u>

 RefSeq Size:
 987 bp

 RefSeq ORF:
 987 bp

 Locus ID:
 158833

 UniProt ID:
 Q58HT5

 Cytogenetics:
 Xq13.1

Protein Families: Transmembrane

MW: 37.6 kDa

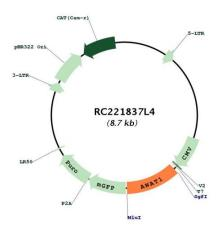
Gene Summary: The protein encoded by this gene belongs to the diacylglycerol acyltransferase family. It

esterifies long chain (wax) alcohols with acyl-CoA-derived fatty acids to produce wax esters. Wax esters are enriched in sebum, suggesting that this enzyme plays a central role in lipid metabolism in skin. Consistent with this observation, this protein is predominantly expressed

in the sebaceous gland of the skin. [provided by RefSeq, Sep 2009]



Product images:



Circular map for RC221837L4