

## **Product datasheet for RC221687**

## BCAS4 (NM 001010974) Human Tagged ORF Clone

## **Product data:**

**Product Type:** Expression Plasmids

**Product Name:** BCAS4 (NM\_001010974) Human Tagged ORF Clone

Tag: Myc-DDK Symbol: BCAS4

Synonyms: CNOL

Mammalian Cell Neomycin

Selection:

Vector:pCMV6-Entry (PS100001)E. coli Selection:Kanamycin (25 ug/mL)

ORF Nucleotide >RC221687 representing NM\_001010974
Sequence: Red=Cloning site Blue=ORF Green=Tags(s)

TTTTGTAATACGACTCACTATAGGGCGGCCGGGAATTCGTCGACTGGATCCGGTACCGAGGAGATCTGCC

GCCGCGATCGCC

ATGCAGCGGACCGGGGGCGGGGCTCCGAGGCCCGGGCGCAACCACGGGCTCCCAGGCAGCCTCCGCCAGCCGGACCCCGCGGGCCCCCTCCTGATGCTGCTCGTGGACGCTGATCAGCCGGAGCCCATGCGCAGCCGGGGCCGCCGAGCCTGGCCGCTCTTCCTGACCCCCGAGCCTGGGGCCGAGGCGAGGGGAGGAGGAGACCATCGAGGGCATGCTCCTCAGGCTGGAAGAAGTTTTGCAGCCTGGCTGACCTGATCAGGAGTGATACTTCACAGATCCTGGAGGAAAACATCCCAGTCCTTAAGGCCAAACTGACAGAAATGCGTGGCATCTATGCCAAAGTGGACCGGCTAGAGAAAGTCACCTGCACCGGTGCCCGTGACGTACGAGCTGCCCACACTGTATAGGACGGAGGACTATTTTCCTGTGGACCGGGGAAGCACACACCACCCCCGCACCTGCCCTCGGCCTTTG

**ACGCGT**ACGCGGCCGCTCGAGCAGAAACTCATCTCAGAAGAGGATCTGGCAGCAAATGATATCCTGGATT

ACAAGGATGACGACGATAAGGTTTAA

Protein Sequence: >RC221687 representing NM\_001010974

Red=Cloning site Green=Tags(s)

MQRTGGGAPRPGRNHGLPGSLRQPDPVALLMLLVDADQPEPMRSGARELALFLTPEPGAEAKEVEETIEG MLLRLEEFCSLADLIRSDTSQILEENIPVLKAKLTEMRGIYAKVDRLEKSPAPVPVTYELPTLYRTEDYF

**PVDAGEAQHHPRTCPRPL** 

TRTRPLEQKLISEEDLAANDILDYKDDDDKV

**Chromatograms:** https://cdn.origene.com/chromatograms/ja1461 a08.zip



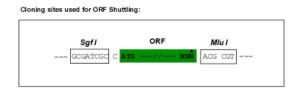
**OriGene Technologies, Inc.** 9620 Medical Center Drive, Ste 200

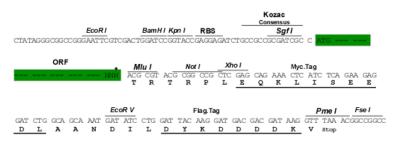
CN: techsupport@origene.cn

Rockville, MD 20850, US Phone: +1-888-267-4436 https://www.origene.com techsupport@origene.com EU: info-de@origene.com ORÏGENE

**Restriction Sites:** Sgfl-Mlul

**Cloning Scheme:** 





<sup>\*</sup> The last codon before the Stop codon of the ORF

**ACCN:** NM 001010974

ORF Size: 474 bp

OTI Disclaimer: The molecular sequence of this clone aligns with the gene accession number as a point of

reference only. However, individual transcript sequences of the same gene can differ through naturally occurring variations (e.g. polymorphisms), each with its own valid existence. This clone is substantially in agreement with the reference, but a complete review of all prevailing

variants is recommended prior to use. More info

**OTI Annotation:** This clone was engineered to express the complete ORF with an expression tag. Expression

varies depending on the nature of the gene.

**Components:** The ORF clone is ion-exchange column purified and shipped in a 2D barcoded Matrix tube

containing 10ug of transfection-ready, dried plasmid DNA (reconstitute with 100 ul of water).

**Reconstitution Method:** 1. Centrifuge at 5,000xg for 5min.

2. Carefully open the tube and add 100ul of sterile water to dissolve the DNA.

3. Close the tube and incubate for 10 minutes at room temperature.

4. Briefly vortex the tube and then do a quick spin (less than 5000xg) to concentrate the liquid

at the bottom.

5. Store the suspended plasmid at -20°C. The DNA is stable for at least one year from date of

shipping when stored at -20°C.

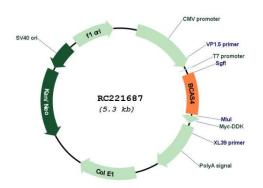
RefSeq: <u>NM 001010974.2</u>, <u>NP 001010974.1</u>

RefSeq Size: 1136 bp RefSeq ORF: 477 bp Locus ID: 55653

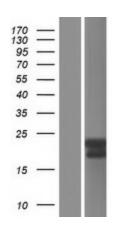


UniProt ID:Q8TDM0Cytogenetics:20q13.13MW:17.3 kDa

## **Product images:**



Circular map for RC221687



Western blot validation of overexpression lysate (Cat# [LY423248]) using anti-DDK antibody (Cat# [TA50011-100]). Left: Cell lysates from untransfected HEK293T cells; Right: Cell lysates from HEK293T cells transfected with RC221687 using transfection reagent MegaTran 2.0 (Cat# [TT210002]).