

# **Product datasheet for RC221484L2**

## 9620 Medical Center Drive, Ste 200 Rockville, MD 20850, US Phone: +1-888-267-4436

OriGene Technologies, Inc.

Phone: +1-888-267-4436 https://www.origene.com techsupport@origene.com EU: info-de@origene.com CN: techsupport@origene.cn

### **GDNF (NM\_199234) Human Tagged Lenti ORF Clone**

#### **Product data:**

**Product Type:** Expression Plasmids

**Product Name:** GDNF (NM\_199234) Human Tagged Lenti ORF Clone

Tag: mGFP Symbol: GDNF

Synonyms: astrocyte-derived trophic factor; ATF1; ATF2; glial cell derived neurotrophic factor; glial cell line

derived neurotrophic factor; glial derived neurotrophic factor; HFB1-GDNF

Mammalian Cell

Selection:

None

Vector:pLenti-C-mGFP (PS100071)E. coli Selection:Chloramphenicol (34 ug/mL)

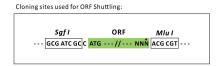
**ORF Nucleotide** 

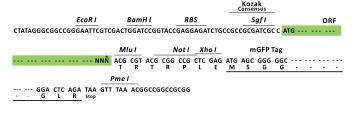
The ORF insert of this clone is exactly the same as(RC221484).

Sequence:

**Restriction Sites:** Sgfl-Mlul

**Cloning Scheme:** 





<sup>\*</sup> The last codon before the Stop codon of the ORF.

**ACCN:** NM 199234

ORF Size: 399 bp





#### GDNF (NM\_199234) Human Tagged Lenti ORF Clone - RC221484L2

**OTI Disclaimer:** The molecular sequence of this clone aligns with the gene accession number as a point of

reference only. However, individual transcript sequences of the same gene can differ through naturally occurring variations (e.g. polymorphisms), each with its own valid existence. This clone is substantially in agreement with the reference, but a complete review of all prevailing

variants is recommended prior to use. More info

**OTI Annotation:** This clone was engineered to express the complete ORF with an expression tag. Expression

varies depending on the nature of the gene.

**Components:** The ORF clone is ion-exchange column purified and shipped in a 2D barcoded Matrix tube

containing 10ug of transfection-ready, dried plasmid DNA (reconstitute with 100 ul of water).

**Reconstitution Method:** 1. Centrifuge at 5,000xg for 5min.

2. Carefully open the tube and add 100ul of sterile water to dissolve the DNA.

3. Close the tube and incubate for 10 minutes at room temperature.

4. Briefly vortex the tube and then do a quick spin (less than 5000xg) to concentrate the liquid

at the bottom.

5. Store the suspended plasmid at -20°C. The DNA is stable for at least one year from date of

shipping when stored at -20°C.

**RefSeq:** NM 199234.1, NP 954704.1

RefSeq Size: 410 bp RefSeq ORF: 401 bp Locus ID: 2668

Cytogenetics: 5p13.2

**Protein Families:** Druggable Genome, Secreted Protein, Transmembrane

**MW:** 14.6 kDa

**Gene Summary:** This gene encodes a secreted ligand of the TGF-beta (transforming growth factor-beta)

superfamily of proteins. Ligands of this family bind various TGF-beta receptors leading to

recruitment and activation of SMAD family transcription factors that regulate gene

expression. The encoded preproprotein is proteolytically processed to generate each subunit of the disulfide-linked homodimer. The recombinant form of this protein, a highly conserved neurotrophic factor, was shown to promote the survival and differentiation of dopaminergic neurons in culture, and was able to prevent apoptosis of motor neurons induced by axotomy.

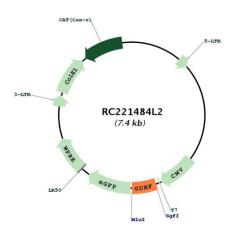
This protein is a ligand for the product of the RET (rearranged during transfection)

protooncogene. Mutations in this gene may be associated with Hirschsprung disease and Tourette syndrome. This gene encodes multiple protein isoforms that may undergo similar

proteolytic processing. [provided by RefSeq, Aug 2016]



# **Product images:**



Circular map for RC221484L2