

Product datasheet for RC221347L2

9620 Medical Center Drive, Ste 200 Rockville, MD 20850, US Phone: +1-888-267-4436 https://www.origene.com techsupport@origene.com

OriGene Technologies, Inc.

EU: info-de@origene.com CN: techsupport@origene.cn

BCL2L12 (NM_138639) Human Tagged Lenti ORF Clone

Product data:

Product Type: Expression Plasmids

Product Name: BCL2L12 (NM_138639) Human Tagged Lenti ORF Clone

Tag:mGFPSymbol:BCL2L12

Mammalian Cell None

Selection:

Vector: pLenti-C-mGFP (PS100071)

E. coli Selection: Chloramphenicol (34 ug/mL)

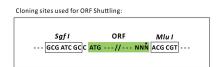
ORF Nucleotide

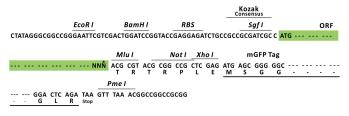
The ORF insert of this clone is exactly the same as(RC221347).

Sequence:

Restriction Sites: Sgfl-Mlul

Cloning Scheme:





^{*} The last codon before the Stop codon of the ORF.

ACCN: NM_138639

ORF Size: 1002 bp



BCL2L12 (NM_138639) Human Tagged Lenti ORF Clone - RC221347L2

OTI Disclaimer: The molecular sequence of this clone aligns with the gene accession number as a point of

reference only. However, individual transcript sequences of the same gene can differ through naturally occurring variations (e.g. polymorphisms), each with its own valid existence. This clone is substantially in agreement with the reference, but a complete review of all prevailing

variants is recommended prior to use. More info

OTI Annotation: This clone was engineered to express the complete ORF with an expression tag. Expression

varies depending on the nature of the gene.

Components: The ORF clone is ion-exchange column purified and shipped in a 2D barcoded Matrix tube

containing 10ug of transfection-ready, dried plasmid DNA (reconstitute with 100 ul of water).

Reconstitution Method: 1. Centrifuge at 5,000xg for 5min.

2. Carefully open the tube and add 100ul of sterile water to dissolve the DNA.

3. Close the tube and incubate for 10 minutes at room temperature.

4. Briefly vortex the tube and then do a quick spin (less than 5000xg) to concentrate the liquid

at the bottom.

5. Store the suspended plasmid at -20°C. The DNA is stable for at least one year from date of

shipping when stored at -20°C.

RefSeq: <u>NM 138639.1, NP 619580.1</u>

RefSeq Size: 1893 bp
RefSeq ORF: 753 bp
Locus ID: 83596
UniProt ID: Q9HB09
Cytogenetics: 19q13.33

Protein Families: Druggable Genome

MW: 36.6 kDa

Gene Summary: This gene encodes a member of a family of proteins containing a Bcl-2 homology domain 2

(BH2). The encoded protein is an anti-apoptotic factor that acts as an inhibitor of caspases 3

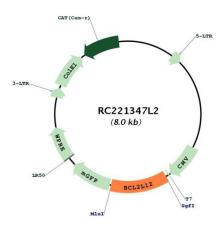
and 7 in the cytoplasm. In the nucleus, it binds to the p53 tumor suppressor protein,

preventing its association with target genes. Overexpression of this gene has been detected in

a number of different cancers. There is a pseudogene for this gene on chromosome 3. Alternative splicing results in multiple transcript variants. [provided by RefSeq, Sep 2013]



Product images:



Circular map for RC221347L2