

Product datasheet for RC221302L1

OriGene Technologies, Inc. 9620 Medical Center Drive, Ste 200 Rockville, MD 20850 LIS

Rockville, MD 20850, US Phone: +1-888-267-4436 https://www.origene.com techsupport@origene.com EU: info-de@origene.com CN: techsupport@origene.cn

ACOT1 (NM_001037161) Human Tagged Lenti ORF Clone

Product data:

Product Type: Expression Plasmids

Product Name: ACOT1 (NM_001037161) Human Tagged Lenti ORF Clone

Tag: Myc-DDK

Symbol: ACOT1

Synonyms: ACH2; CTE-1; LACH2

Mammalian Cell None

Selection:

Vector:pLenti-C-Myc-DDK (PS100064)E. coli Selection:Chloramphenicol (34 ug/mL)

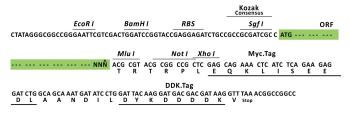
ORF Nucleotide The ORF insert of this clone is exactly the same as(RC221302).

Sequence:

Restriction Sites: Sgfl-Mlul

Cloning Scheme:





^{*} The last codon before the Stop codon of the ORF.

ACCN: NM_001037161

ORF Size: 1263 bp





ACOT1 (NM_001037161) Human Tagged Lenti ORF Clone - RC221302L1

OTI Disclaimer: The molecular sequence of this clone aligns with the gene accession number as a point of

reference only. However, individual transcript sequences of the same gene can differ through naturally occurring variations (e.g. polymorphisms), each with its own valid existence. This clone is substantially in agreement with the reference, but a complete review of all prevailing

variants is recommended prior to use. More info

OTI Annotation: This clone was engineered to express the complete ORF with an expression tag. Expression

varies depending on the nature of the gene.

Components: The ORF clone is ion-exchange column purified and shipped in a 2D barcoded Matrix tube

containing 10ug of transfection-ready, dried plasmid DNA (reconstitute with 100 ul of water).

Reconstitution Method: 1. Centrifuge at 5,000xg for 5min.

2. Carefully open the tube and add 100ul of sterile water to dissolve the DNA.

3. Close the tube and incubate for 10 minutes at room temperature.

4. Briefly vortex the tube and then do a quick spin (less than 5000xg) to concentrate the liquid

at the bottom.

5. Store the suspended plasmid at -20°C. The DNA is stable for at least one year from date of

shipping when stored at -20°C.

RefSeq: <u>NM 001037161.1</u>

 RefSeq Size:
 1603 bp

 RefSeq ORF:
 1266 bp

 Locus ID:
 641371

 UniProt ID:
 Q86TX2

 Cytogenetics:
 14q24.3

Protein Pathways: Biosynthesis of unsaturated fatty acids

MW: 46.1 kDa

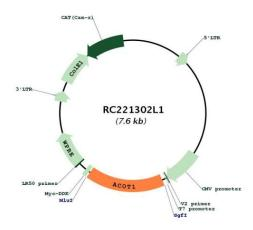
Gene Summary: Acyl-CoA thioesterases are a group of enzymes that catalyze the hydrolysis of acyl-CoAs into

free fatty acids and coenzyme A (CoASH), regulating intracellular levels of acyl-CoAs, free fatty acids and CoASH. More active towards saturated and unsaturated long chain fatty acyl-CoAs

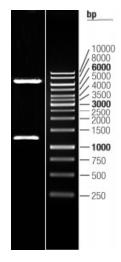
(C12-C20).[UniProtKB/Swiss-Prot Function]



Product images:



Circular map for RC221302L1



Double digestion of RC221302L1 using Sgfl and Mlul