

## Product datasheet for RC221148L4

#### OriGene Technologies, Inc.

9620 Medical Center Drive, Ste 200 Rockville, MD 20850, US Phone: +1-888-267-4436 https://www.origene.com techsupport@origene.com EU: info-de@origene.com CN: techsupport@origene.cn

## VMAT1 (SLC18A1) (NM\_003053) Human Tagged Lenti ORF Clone

#### **Product data:**

**Product Type:** Expression Plasmids

Product Name: VMAT1 (SLC18A1) (NM\_003053) Human Tagged Lenti ORF Clone

Tag: mGFP Symbol: VMAT1

Synonyms: CGAT; VAT1; VMAT1

Mammalian Cell Puromycin

Selection:

**Vector:** pLenti-C-mGFP-P2A-Puro (PS100093)

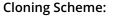
E. coli Selection: Chloramphenicol (34 ug/mL)

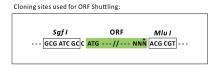
ORF Nucleotide The ORF insert of this clone is exactly the same as(RC221148).

Sequence:

Restriction Sites:

Sgfl-MluI







<sup>\*</sup> The last codon before the Stop codon of the ORF

**ACCN:** NM\_003053

ORF Size: 1575 bp





### VMAT1 (SLC18A1) (NM\_003053) Human Tagged Lenti ORF Clone - RC221148L4

**OTI Disclaimer:** The molecular sequence of this clone aligns with the gene accession number as a point of

reference only. However, individual transcript sequences of the same gene can differ through naturally occurring variations (e.g. polymorphisms), each with its own valid existence. This clone is substantially in agreement with the reference, but a complete review of all prevailing

variants is recommended prior to use. More info

**OTI Annotation:** This clone was engineered to express the complete ORF with an expression tag. Expression

varies depending on the nature of the gene.

**Components:** The ORF clone is ion-exchange column purified and shipped in a 2D barcoded Matrix tube

containing 10ug of transfection-ready, dried plasmid DNA (reconstitute with 100 ul of water).

**Reconstitution Method:** 1. Centrifuge at 5,000xg for 5min.

2. Carefully open the tube and add 100ul of sterile water to dissolve the DNA.

3. Close the tube and incubate for 10 minutes at room temperature.

4. Briefly vortex the tube and then do a quick spin (less than 5000xg) to concentrate the liquid

at the bottom.

5. Store the suspended plasmid at -20°C. The DNA is stable for at least one year from date of

shipping when stored at -20°C.

**RefSeq:** <u>NM 003053.3</u>

 RefSeq Size:
 2770 bp

 RefSeq ORF:
 1578 bp

 Locus ID:
 6570

 UniProt ID:
 P54219

Cytogenetics: 8p21.3

Protein Families: Transmembrane
Protein Pathways: Parkinson's disease

**MW:** 56.3 kDa

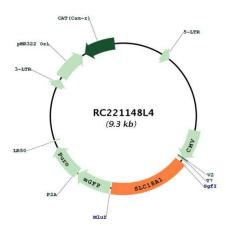
**Gene Summary:** The vesicular monoamine transporter acts to accumulate cytosolic monoamines into vesicles,

using the proton gradient maintained across the vesicular membrane. Its proper function is essential to the correct activity of the monoaminergic systems that have been implicated in several human neuropsychiatric disorders. The transporter is a site of action of important drugs, including reserpine and tetrabenazine (Peter et al., 1993 [PubMed 7905859]). See also

SLC18A2 (MIM 193001).[supplied by OMIM, Mar 2008]



# **Product images:**



Circular map for RC221148L4