

Product datasheet for RC220879L4

9620 Medical Center Drive, Ste 200 Rockville, MD 20850, US Phone: +1-888-267-4436 https://www.origene.com techsupport@origene.com EU: info-de@origene.com CN: techsupport@origene.cn

OriGene Technologies, Inc.

PCDHA10 (NM_031859) Human Tagged Lenti ORF Clone

Product data:

Product Type: Expression Plasmids

Product Name: PCDHA10 (NM 031859) Human Tagged Lenti ORF Clone

Tag: mGFP

Symbol: PCDHA10

Synonyms: CNR8; CNRN8; CNRS8; CRNR8; PCDH-ALPHA10

Mammalian Cell Puromycin

Selection:

Vector: pLenti-C-mGFP-P2A-Puro (PS100093)

E. coli Selection: Chloramphenicol (34 ug/mL)

ORF Nucleotide The ORF insert of the


Sequence:

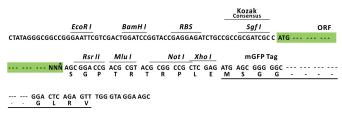
The ORF insert of this clone is exactly the same as(RC220879).

Restriction Sites:

es: Sgfl-Rsrll

Cloning Scheme:





^{*} The last codon before the Stop codon of the ORF

ACCN: NM_031859

ORF Size: 2532 bp





PCDHA10 (NM_031859) Human Tagged Lenti ORF Clone - RC220879L4

OTI Disclaimer: The molecular sequence of this clone aligns with the gene accession number as a point of

reference only. However, individual transcript sequences of the same gene can differ through naturally occurring variations (e.g. polymorphisms), each with its own valid existence. This clone is substantially in agreement with the reference, but a complete review of all prevailing

variants is recommended prior to use. More info

OTI Annotation: This clone was engineered to express the complete ORF with an expression tag. Expression

varies depending on the nature of the gene.

Components: The ORF clone is ion-exchange column purified and shipped in a 2D barcoded Matrix tube

containing 10ug of transfection-ready, dried plasmid DNA (reconstitute with 100 ul of water).

Reconstitution Method: 1. Centrifuge at 5,000xg for 5min.

2. Carefully open the tube and add 100ul of sterile water to dissolve the DNA.

3. Close the tube and incubate for 10 minutes at room temperature.

4. Briefly vortex the tube and then do a quick spin (less than 5000xg) to concentrate the liquid

at the bottom.

5. Store the suspended plasmid at -20°C. The DNA is stable for at least one year from date of

shipping when stored at -20°C.

RefSeq: NM 031859.1

 RefSeq Size:
 2535 bp

 RefSeq ORF:
 2535 bp

 Locus ID:
 56139

 UniProt ID:
 Q9Y512

 Cytogenetics:
 5q31.3

Domains: CA

Protein Families: Secreted Protein

MW: 89.2 kDa

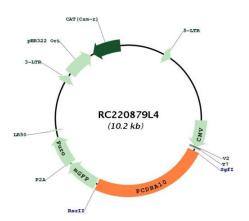
Gene Summary: This gene is a member of the protocadherin alpha gene cluster, one of three related gene

clusters tandemly linked on chromosome five that demonstrate an unusual genomic organization similar to that of B-cell and T-cell receptor gene clusters. The alpha gene cluster is composed of 15 cadherin superfamily genes related to the mouse CNR genes and consists of 13 highly similar and 2 more distantly related coding sequences. The tandem array of 15 N-terminal exons, or variable exons, are followed by downstream C-terminal exons, or constant exons, which are shared by all genes in the cluster. The large, uninterrupted N-terminal exons each encode six cadherin ectodomains while the C-terminal exons encode the cytoplasmic domain. These neural cadherin-like cell adhesion proteins are integral plasma membrane proteins that most likely play a critical role in the establishment and function of specific cell-cell connections in the brain. Alternative splicing has been observed and additional variants have been suggested but their full-length nature has yet to be determined. [provided by

RefSeq, Jul 2008]



Product images:



Circular map for RC220879L4