

Product datasheet for RC220744L1

Rockville, MD 20850, US Phone: +1-888-267-4436 https://www.origene.com techsupport@origene.com EU: info-de@origene.com CN: techsupport@origene.cn

OriGene Technologies, Inc. 9620 Medical Center Drive, Ste 200

RFXANK (NM_003721) Human Tagged Lenti ORF Clone

Product data:

Product Type: Expression Plasmids

Product Name: RFXANK (NM_003721) Human Tagged Lenti ORF Clone

Tag: Myc-DDK
Symbol: RFXANK

Synonyms: ANKRA1; BLS; F14150_1; RFX-B

Mammalian Cell None

Selection:

Vector:pLenti-C-Myc-DDK (PS100064)E. coli Selection:Chloramphenicol (34 ug/mL)

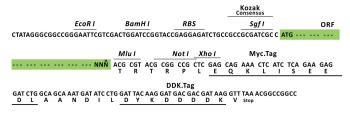
ORF Nucleotide The ORF insert of this clone is exactly the same as(RC220744).

Sequence:

Restriction Sites: Sgfl-Mlul

Cloning Scheme:





^{*} The last codon before the Stop codon of the ORF.

ACCN: NM_003721

ORF Size: 780 bp





RFXANK (NM_003721) Human Tagged Lenti ORF Clone - RC220744L1

OTI Disclaimer: The molecular sequence of this clone aligns with the gene accession number as a point of

reference only. However, individual transcript sequences of the same gene can differ through naturally occurring variations (e.g. polymorphisms), each with its own valid existence. This clone is substantially in agreement with the reference, but a complete review of all prevailing

variants is recommended prior to use. More info

OTI Annotation: This clone was engineered to express the complete ORF with an expression tag. Expression

varies depending on the nature of the gene.

Components: The ORF clone is ion-exchange column purified and shipped in a 2D barcoded Matrix tube

containing 10ug of transfection-ready, dried plasmid DNA (reconstitute with 100 ul of water).

Reconstitution Method: 1. Centrifuge at 5,000xg for 5min.

2. Carefully open the tube and add 100ul of sterile water to dissolve the DNA.

3. Close the tube and incubate for 10 minutes at room temperature.

4. Briefly vortex the tube and then do a quick spin (less than 5000xg) to concentrate the liquid

at the bottom.

5. Store the suspended plasmid at -20°C. The DNA is stable for at least one year from date of

shipping when stored at -20°C.

RefSeq: <u>NM 003721.2</u>

 RefSeq Size:
 1455 bp

 RefSeq ORF:
 783 bp

 Locus ID:
 8625

 UniProt ID:
 014593

Cytogenetics: 19p13.11

Domains:

Protein Families: Druggable Genome, Transcription Factors

ANK

Protein Pathways: Antigen processing and presentation, Primary immunodeficiency

MW: 28.1 kDa

Gene Summary: Major histocompatibility (MHC) class II molecules are transmembrane proteins that have a

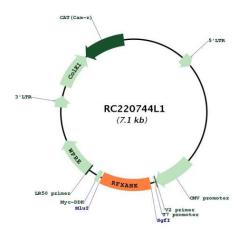
central role in development and control of the immune system. The protein encoded by this gene, along with regulatory factor X-associated protein and regulatory factor-5, forms a complex that binds to the X box motif of certain MHC class II gene promoters and activates their transcription. Once bound to the promoter, this complex associates with the non-DNA-

binding factor MHC class II transactivator, which controls the cell type specificity and

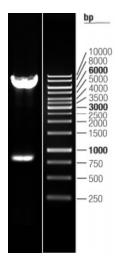
inducibility of MHC class II gene expression. This protein contains ankyrin repeats involved in protein-protein interactions. Mutations in this gene have been linked to bare lymphocyte syndrome type II, complementation group B. Multiple alternatively spliced transcript variants encoding different isoforms have been described for this gene. [provided by RefSeq, Jul 2013]



Product images:



Circular map for RC220744L1



Double digestion of RC220744L1 using Sgfl and Mlul $\,$