

Product datasheet for RC220736L1

NPSR1 (NM_207172) Human Tagged Lenti ORF Clone

Product data:

Product Type: Expression Plasmids

Product Name: NPSR1 (NM_207172) Human Tagged Lenti ORF Clone

Tag: Myc-DDK
Symbol: NPSR1

Synonyms: ASRT2; GPR154; GPRA; NPSR; PGR14; VRR1

Mammalian Cell None

Selection:

Vector:pLenti-C-Myc-DDK (PS100064)E. coli Selection:Chloramphenicol (34 ug/mL)

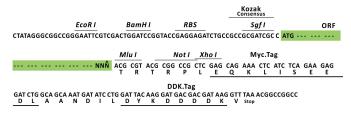
ORF Nucleotide The ORF insert of this clone is exactly the same as(RC220736).

Sequence:

Restriction Sites: Sgfl-Mlul

Cloning Scheme:





^{*} The last codon before the Stop codon of the ORF

ACCN: NM_207172

ORF Size: 1113 bp



OriGene Technologies, Inc. 9620 Medical Center Drive, Ste 200

CN: techsupport@origene.cn

Rockville, MD 20850, US Phone: +1-888-267-4436 https://www.origene.com techsupport@origene.com EU: info-de@origene.com



NPSR1 (NM_207172) Human Tagged Lenti ORF Clone - RC220736L1

OTI Disclaimer: The molecular sequence of this clone aligns with the gene accession number as a point of

reference only. However, individual transcript sequences of the same gene can differ through naturally occurring variations (e.g. polymorphisms), each with its own valid existence. This clone is substantially in agreement with the reference, but a complete review of all prevailing

variants is recommended prior to use. More info

OTI Annotation: This clone was engineered to express the complete ORF with an expression tag. Expression

varies depending on the nature of the gene.

Components: The ORF clone is ion-exchange column purified and shipped in a 2D barcoded Matrix tube

containing 10ug of transfection-ready, dried plasmid DNA (reconstitute with 100 ul of water).

Reconstitution Method: 1. Centrifuge at 5,000xg for 5min.

2. Carefully open the tube and add 100ul of sterile water to dissolve the DNA.

3. Close the tube and incubate for 10 minutes at room temperature.

4. Briefly vortex the tube and then do a quick spin (less than 5000xg) to concentrate the liquid

at the bottom.

5. Store the suspended plasmid at -20°C. The DNA is stable for at least one year from date of

shipping when stored at -20°C.

RefSeq: <u>NM 207172.1</u>

 RefSeq Size:
 1567 bp

 RefSeq ORF:
 1116 bp

 Locus ID:
 387129

 UniProt ID:
 Q6W5P4

 Cytogenetics:
 7p14.3

Protein Families: Druggable Genome, Transmembrane

MW: 42.5 kDa

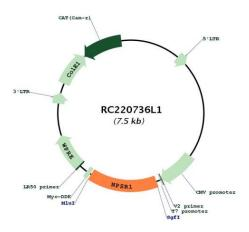
Gene Summary: This gene encodes a member of the vasopressin/oxytocin subfamily of G protein-coupled

receptors. The encoded membrane protein acts as a receptor for neuropeptide S and affects a variety of cellular processes through its signaling. Increased expression of this gene in ciliated cells of the respiratory epithelium and in bronchial smooth muscle cells is associated

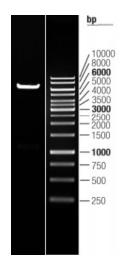
with asthma. Polymorphisms in this gene have also been associated with asthma susceptibility, panic disorders, inflammatory bowel disease, and rheumatoid arthritis. Alternative splicing results in multiple transcript variants. [provided by RefSeq, Jul 2014]



Product images:



Circular map for RC220736L1



Double digestion of RC220736L1 using Sgfl and Mlul