

Product datasheet for RC220538L4

OriGene Technologies, Inc. 9620 Medical Center Drive, Ste 200

Rockville, MD 20850, US Phone: +1-888-267-4436 https://www.origene.com techsupport@origene.com EU: info-de@origene.com CN: techsupport@origene.cn

TM2D2 (NM 001024380) Human Tagged Lenti ORF Clone

Product data:

Product Type: Expression Plasmids

Product Name: TM2D2 (NM_001024380) Human Tagged Lenti ORF Clone

Tag: mGFP Symbol: TM2D2 BLP1 Synonyms:

Mammalian Cell Puromycin

Selection:

Vector: pLenti-C-mGFP-P2A-Puro (PS100093)

Sgfl-Mlul

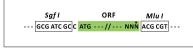
E. coli Selection: Chloramphenicol (34 ug/mL)

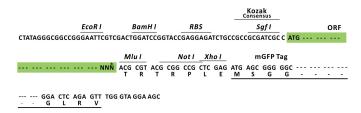
The ORF insert of this clone is exactly the same as(RC220538). **ORF Nucleotide**

Sequence:

Restriction Sites: Cloning Scheme:

Cloning sites used for ORF Shuttling:





^{*} The last codon before the Stop codon of the ORF.

ACCN: NM_001024380

ORF Size: 513 bp



TM2D2 (NM_001024380) Human Tagged Lenti ORF Clone - RC220538L4

OTI Disclaimer: The molecular sequence of this clone aligns with the gene accession number as a point of

reference only. However, individual transcript sequences of the same gene can differ through naturally occurring variations (e.g. polymorphisms), each with its own valid existence. This clone is substantially in agreement with the reference, but a complete review of all prevailing

variants is recommended prior to use. More info

OTI Annotation: This clone was engineered to express the complete ORF with an expression tag. Expression

varies depending on the nature of the gene.

Components: The ORF clone is ion-exchange column purified and shipped in a 2D barcoded Matrix tube

containing 10ug of transfection-ready, dried plasmid DNA (reconstitute with 100 ul of water).

Reconstitution Method: 1. Centrifuge at 5,000xg for 5min.

2. Carefully open the tube and add 100ul of sterile water to dissolve the DNA.

3. Close the tube and incubate for 10 minutes at room temperature.

4. Briefly vortex the tube and then do a quick spin (less than 5000xg) to concentrate the liquid

at the bottom.

5. Store the suspended plasmid at -20°C. The DNA is stable for at least one year from date of

shipping when stored at -20°C.

RefSeq: <u>NM 001024380.1</u>

 RefSeq Size:
 3435 bp

 RefSeq ORF:
 516 bp

 Locus ID:
 83877

 UniProt ID:
 Q9BX73

Protein Families: Druggable Genome, Transmembrane

8p11.22

MW: 19 kDa

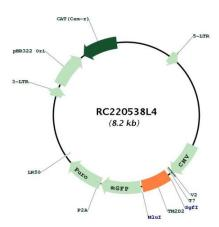
Cytogenetics:

Gene Summary: The protein encoded by this gene contains a structural module related to that of the seven

transmembrane domain G protein-coupled receptor superfamily. This protein has sequence and structural similarities to the beta-amyloid binding protein (BBP), but, unlike BBP, it does not regulate a response to beta-amyloid peptide. This protein may have regulatory roles in cell death or proliferation signal cascades. This gene has multiple alternatively spliced transcript variants which encode two different isoforms. [provided by RefSeq, Jul 2008]



Product images:



Circular map for RC220538L4