

Product datasheet for RC220504

FOXD1 (NM_004472) Human Tagged ORF Clone

Product data:

Product Type: Expression Plasmids

Product Name: FOXD1 (NM_004472) Human Tagged ORF Clone

Tag: Myc-DDK

Symbol: FOXD1

Synonyms: FKHL8; FREAC-4; FREAC4

Mammalian Cell Neomycin

Selection:

Vector:pCMV6-Entry (PS100001)E. coli Selection:Kanamycin (25 ug/mL)

OriGene Technologies, Inc.

9620 Medical Center Drive, Ste 200 Rockville, MD 20850, US Phone: +1-888-267-4436 https://www.origene.com techsupport@origene.com EU: info-de@origene.com CN: techsupport@origene.cn





ORF Nucleotide Sequence:

>RC220504 representing NM_004472 Red=Cloning site Blue=ORF Green=Tags(s)

TTTTGTAATACGACTCACTATAGGGCGGCCGGGAATTCGTCGACTGGATCCGGTACCGAGGAGATCTGCC GCCGCGATCGCC

ATGACCCTGAGCACTGAGATGTCCGATGCCTCTGGCCTCGCCGAGGAAACAGACATCGACGTGGTGGGGG TGTCCCGGGCGGGGGGGGGGGGGGGGGCGCTCGTACGCCGGGGAGGACGAGCTGGAGGATCTGGAGGAG GAGGAGGACGACGATGACATCCTGCTGGCCCCGCCTGCTGGGGGCTCCCCGGCGCCCCCGGGCCCCGGCCCC CGGCGGCGGGGCAGGAGCCGGTGGGGGCGGCGGCGGCGGCGGCGGCGGCGGCGGGAGCGCGGGTAG CGGCGCCAAGAACCCGCTGGTGAAGCCGCCCTACTCGTATATCGCGCTCATCACTATGGCCATCCTGCAG AGCCCCAAGAAGCGGCTGACGCTGAGCGAGATCTGTGAGTTCATCAGCGGCCGCTTCCCCTACTACCGGG AGAAGTTCCCCGCCTGGCAGAACAGCATCCGCCACAACCTCTCGCTCAACGACTGCTTCGTCAAGATCCC CCGCGAGCCCGGCAACCCGGGCAAGGGCAACTACTGGACGCTGGACCCGGAGTCCGCCGACATGTTCGAC CTTCCCGCCCGCGCCCCCCGCCCCCCCATGCCTACGGCTACGGCCCCTACGGCTGCGGCTACGGCCTG CGGCTACCGGCCGCACCCGCTCGGCGCCCCTACCCGGCCCCTGCCGGCCTCCGCGGCCAAGGCGGGC GGCCCGGCGCCTCAGCGCTGGCGCCCCTCCCCCTTCTCCATCGAGAGCATCATCGGGGGCAGCTTGGGCC CGGCCGCCGCTGCCGCCGCCGCGCAGGCCGCCGCCGCCGCTCAGGCCTCGCCCTCGCCCTCGCCGGT GCGCTCACCCGATCCCTCGTGGCCGCCGCCGCCGCCGCCTCCTCAGTCTCCTCGTCCGCCGCCTTGG GGACTCTGCACCAAGGGACTGCCCTGTCCAGTGTCGAGAACTTTACTGCTAGGATTTCCAATTGT

ACGCGTACGCGGCCGCTCGAGCAGAAACTCATCTCAGAAGAGGATCTGGCAGCAAATGATATCCTGGATT ACAAGGATGACGACGATAAGGTTTAA

Protein Sequence:

>RC220504 representing NM_004472 Red=Cloning site Green=Tags(s)

MTLSTEMSDASGLAEETDIDVVGEGEDEEDEEEDDDEGGGGGPRLAVPAQRRRRRRSYAGEDELEDLEE SPKKRLTLSEICEFISGRFPYYREKFPAWQNSIRHNLSLNDCFVKIPREPGNPGKGNYWTLDPESADMFD NGSFLRRRKRFKROPLLPPNAAAAESLLLRGAGAAGGAGDPAAAAALFPPAPPPPPHAYGYGPYGCGYGL QLPPYAPPSALFAAAAAAAAAAFHPHSPPPPPPHGAAAELARTAFGYRPHPLGAALPGPLPASAAKAG GPGASALARSPFSIESIIGGSLGPAAAAAAAAQAAAAQASPSPSPVAAPPAPGSSGGGCAAQAAVGPAA ALTRSLVAAAAAAASSVSSSAALGTLHQGTALSSVENFTARISNC

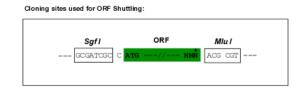
TRTRPLEQKLISEEDLAANDILDYKDDDDK**V**

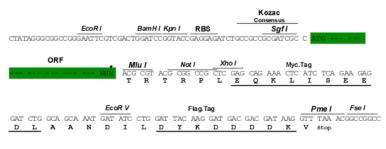
Restriction Sites:

Sgfl-Mlul



Cloning Scheme:





^{*} The last codon before the Stop codon of the ORF

ACCN: NM_004472

ORF Size: 1395 bp

OTI Disclaimer:

Due to the inherent nature of this plasmid, standard methods to replicate additional amounts of DNA in E. coli are highly likely to result in mutations and/or rearrangements. Therefore, OriGene does not guarantee the capability to replicate this plasmid DNA. Additional amounts of DNA can be purchased from OriGene with batch-specific, full-sequence verification at a reduced cost. Please contact our customer care team at customport@origene.com or by calling 301.340.3188 option 3 for pricing and delivery.

The molecular sequence of this clone aligns with the gene accession number as a point of reference only. However, individual transcript sequences of the same gene can differ through naturally occurring variations (e.g. polymorphisms), each with its own valid existence. This clone is substantially in agreement with the reference, but a complete review of all prevailing variants is recommended prior to use. <u>More info</u>

OTI Annotation:

This clone was engineered to express the complete ORF with an expression tag. Expression varies depending on the nature of the gene.

Components:

The ORF clone is ion-exchange column purified and shipped in a 2D barcoded Matrix tube containing 10ug of transfection-ready, dried plasmid DNA (reconstitute with 100 ul of water).

Reconstitution Method:

- 1. Centrifuge at 5,000xg for 5min.
- 2. Carefully open the tube and add 100ul of sterile water to dissolve the DNA.
- 3. Close the tube and incubate for 10 minutes at room temperature.
- 4. Briefly vortex the tube and then do a quick spin (less than 5000xg) to concentrate the liquid at the bottom.
- 5. Store the suspended plasmid at -20°C. The DNA is stable for at least one year from date of shipping when stored at -20°C.



RefSeq: <u>NM 004472.3</u>

 RefSeq Size:
 2272 bp

 RefSeq ORF:
 1398 bp

 Locus ID:
 2297

 UniProt ID:
 Q16676

 Cytogenetics:
 5q13.2

Protein Families: Transcription Factors

MW: 46 kDa

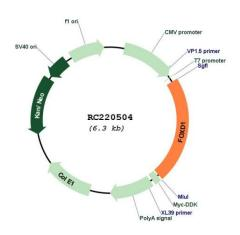
Gene Summary: This gene belongs to the forkhead family of transcription factors which are characterized by a

distinct forkhead domain. Studies of the orthologous mouse protein indicate that it functions in kidney development by promoting nephron progenitor differentiation, and it also functions

in the development of the retina and optic chiasm. It may also regulate inflammatory

reactions and prevent autoimmunity. [provided by RefSeq, Apr 2014]

Product images:



Circular map for RC220504