

Product datasheet for RC220301L2

https://www.origene.com techsupport@origene.com EU: info-de@origene.com

EU: info-de@origene.com CN: techsupport@origene.cn

Rockville, MD 20850, US Phone: +1-888-267-4436

OriGene Technologies, Inc. 9620 Medical Center Drive, Ste 200

LMO7 (NM_005358) Human Tagged Lenti ORF Clone

Product data:

Product Type: Expression Plasmids

Product Name: LMO7 (NM_005358) Human Tagged Lenti ORF Clone

Tag: mGFP Symbol: LMO7

Synonyms: FBX20; FBXO20; LMO7b; LOMP

Mammalian Cell None

Selection:

Vector: pLenti-C-mGFP (PS100071)

E. coli Selection: Chloramphenicol (34 ug/mL)

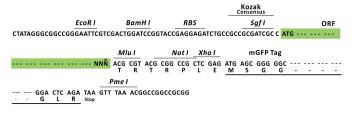
ORF Nucleotide The ORF insert of this clone is exactly the same as(RC220301).

Sequence:

Restriction Sites: Sgfl-Mlul

Cloning Scheme:





^{*} The last codon before the Stop codon of the ORF.

ACCN: NM_005358

ORF Size: 4047 bp





OTI Disclaimer:

Due to the inherent nature of this plasmid, standard methods to replicate additional amounts of DNA in E. coli are highly likely to result in mutations and/or rearrangements. Therefore, OriGene does not guarantee the capability to replicate this plasmid DNA. Additional amounts of DNA can be purchased from OriGene with batch-specific, full-sequence verification at a reduced cost. Please contact our customer care team at customercom or by calling 301.340.3188 option 3 for pricing and delivery.

The molecular sequence of this clone aligns with the gene accession number as a point of reference only. However, individual transcript sequences of the same gene can differ through naturally occurring variations (e.g. polymorphisms), each with its own valid existence. This clone is substantially in agreement with the reference, but a complete review of all prevailing variants is recommended prior to use. <u>More info</u>

OTI Annotation:

This clone was engineered to express the complete ORF with an expression tag. Expression varies depending on the nature of the gene.

Components:

The ORF clone is ion-exchange column purified and shipped in a 2D barcoded Matrix tube containing 10ug of transfection-ready, dried plasmid DNA (reconstitute with 100 ul of water).

Reconstitution Method:

- 1. Centrifuge at 5,000xg for 5min.
- 2. Carefully open the tube and add 100ul of sterile water to dissolve the DNA.
- 3. Close the tube and incubate for 10 minutes at room temperature.
- 4. Briefly vortex the tube and then do a quick spin (less than 5000xg) to concentrate the liquid at the bottom.
- 5. Store the suspended plasmid at -20°C. The DNA is stable for at least one year from date of shipping when stored at -20°C.

RefSeq: NM 005358.4, NP 005349.3

 RefSeq Size:
 7235 bp

 RefSeq ORF:
 4050 bp

 Locus ID:
 4008

 UniProt ID:
 Q8WWI1

 Cytogenetics:
 13q22.2

Domains: PDZ, LIM

Protein Pathways: Adherens junction

MW: 153.5 kDa

Gene Summary: This gene encodes a protein containing a calponin homology (CH) domain, a PDZ domain,

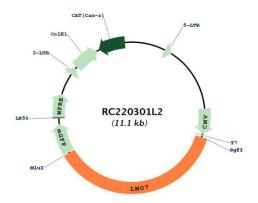
and a LIM domain, and may be involved in protein-protein interactions. Several alternatively

spliced transcript variants encoding different isoforms have been found for this gene,

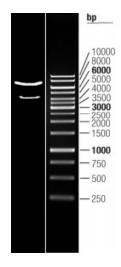
however, the full-length nature of some variants is not known. [provided by RefSeq, Jan 2009]



Product images:



Circular map for RC220301L2



Double digestion of RC220301L2 using Sgfl and Mlul $\,$