

Product datasheet for RC219681

CYLC2 (NM 001340) Human Tagged ORF Clone

Product data:

Product Type: Expression Plasmids

Product Name: CYLC2 (NM_001340) Human Tagged ORF Clone

Tag: Myc-DDK
Symbol: CYLC2

Mammalian Cell Neomycin

Selection:

Vector:pCMV6-Entry (PS100001)E. coli Selection:Kanamycin (25 ug/mL)

ORF Nucleotide >RC219681 representing NM_001340

Sequence: Red=Cloning site Blue=ORF Green=Tags(s)

TTTTGTAATACGACTCACTATAGGGCGGCCGGGAATTCGTCGACTGGATCCGGTACCGAGGAGATCTGCC

GCCGCGATCGCC

AAAAAAAAAAAAAAAAAAAAAAA

ACGCGTACGCGGCCGCTCGAGCAGAAACTCATCTCAGAAGAGGATCTGGCAGCAAATGATATCCTGGATT

ACAAGGATGACGACGATAAGGTTTAA

Protein Sequence: >RC219681 representing NM_001340

Red=Cloning site Green=Tags(s)

MALCSMYSATFHHTLGFGDLAIIWHEFRSFKFYSIVRINKFVHSCLRKKKKKKKKK

TRTRPLEQKLISEEDLAANDILDYKDDDDK**V**

Restriction Sites: Sgfl-Mlul



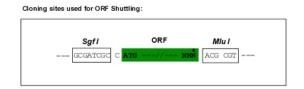
OriGene Technologies, Inc. 9620 Medical Center Drive, Ste 200

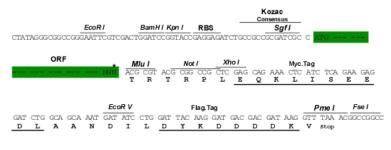
CN: techsupport@origene.cn

Rockville, MD 20850, US Phone: +1-888-267-4436 https://www.origene.com techsupport@origene.com EU: info-de@origene.com



Cloning Scheme:





^{*} The last codon before the Stop codon of the ORF

ACCN: NM_001340

ORF Size: 168 bp

OTI Disclaimer: The molecular sequence of this clone aligns with the gene accession number as a point of

reference only. However, individual transcript sequences of the same gene can differ through naturally occurring variations (e.g. polymorphisms), each with its own valid existence. This clone is substantially in agreement with the reference, but a complete review of all prevailing

variants is recommended prior to use. More info

OTI Annotation: This clone was engineered to express the complete ORF with an expression tag. Expression

varies depending on the nature of the gene.

Components: The ORF clone is ion-exchange column purified and shipped in a 2D barcoded Matrix tube

containing 10ug of transfection-ready, dried plasmid DNA (reconstitute with 100 ul of water).

Reconstitution Method: 1. Centrifuge at 5,000xg for 5min.

2. Carefully open the tube and add 100ul of sterile water to dissolve the DNA.

3. Close the tube and incubate for 10 minutes at room temperature.

4. Briefly vortex the tube and then do a quick spin (less than 5000xg) to concentrate the liquid

at the bottom.

5. Store the suspended plasmid at -20°C. The DNA is stable for at least one year from date of

shipping when stored at -20°C.

CYLC2 (NM_001340) Human Tagged ORF Clone - RC219681

Note: Plasmids are not sterile. For experiments where strict sterility is required, filtration with

0.22um filter is required.

RefSeq: <u>NM 001340.1</u>, <u>NP 001331.1</u>

 RefSeq Size:
 2119 bp

 RefSeq ORF:
 1047 bp

 Locus ID:
 1539

 UniProt ID:
 Q14093

 Cytogenetics:
 9q31.1

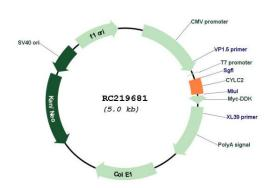
 MW:
 6.74 kDa

Gene Summary: Cylicin II (CYCL2) is specifically expressed in testis and is part of the cytoskeletal calyx of

mammalian sperm heads. Cylicin II may play a role in the morphogenesis of the sperm head.

[provided by RefSeq, Jul 2008]

Product images:



Circular map for RC219681