

Product datasheet for RC219546L1

9620 Medical Center Drive, Ste 200 Rockville, MD 20850, US Phone: +1-888-267-4436 https://www.origene.com techsupport@origene.com

OriGene Technologies, Inc.

EU: info-de@origene.com CN: techsupport@origene.cn

ZNRF3 (NM_032173) Human Tagged Lenti ORF Clone

Product data:

Product Type: Expression Plasmids

Product Name: ZNRF3 (NM_032173) Human Tagged Lenti ORF Clone

Tag: Myc-DDK

Symbol: ZNRF3

Synonyms: BK747E2.3; RNF203

Mammalian Cell None

Selection:

Vector:pLenti-C-Myc-DDK (PS100064)E. coli Selection:Chloramphenicol (34 ug/mL)

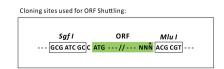
ORF Nucleotide

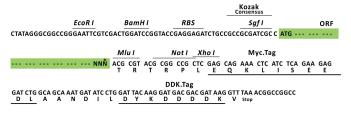
The ORF insert of this clone is exactly the same as(RC219546).

Sequence:

Restriction Sites: Sgfl-Mlul

Cloning Scheme:





^{*} The last codon before the Stop codon of the ORF.

ACCN: NM_032173

ORF Size: 2508 bp





ZNRF3 (NM_032173) Human Tagged Lenti ORF Clone - RC219546L1

OTI Disclaimer: The molecular sequence of this clone aligns with the gene accession number as a point of

reference only. However, individual transcript sequences of the same gene can differ through naturally occurring variations (e.g. polymorphisms), each with its own valid existence. This clone is substantially in agreement with the reference, but a complete review of all prevailing

variants is recommended prior to use. More info

OTI Annotation: This clone was engineered to express the complete ORF with an expression tag. Expression

varies depending on the nature of the gene.

Components: The ORF clone is ion-exchange column purified and shipped in a 2D barcoded Matrix tube

containing 10ug of transfection-ready, dried plasmid DNA (reconstitute with 100 ul of water).

Reconstitution Method: 1. Centrifuge at 5,000xg for 5min.

2. Carefully open the tube and add 100ul of sterile water to dissolve the DNA.

3. Close the tube and incubate for 10 minutes at room temperature.

4. Briefly vortex the tube and then do a quick spin (less than 5000xg) to concentrate the liquid

at the bottom.

5. Store the suspended plasmid at -20°C. The DNA is stable for at least one year from date of

shipping when stored at -20°C.

RefSeq: <u>NM 032173.2</u>, <u>NP 115549.2</u>

RefSeq Size: 6541 bp
RefSeq ORF: 2511 bp
Locus ID: 84133
UniProt ID: Q9ULT6
Cytogenetics: 22q12.1

Protein Families: Druggable Genome, Transmembrane

MW: 89.7 kDa

Gene Summary: E3 ubiquitin-protein ligase that acts as a negative regulator of the Wnt signaling pathway by

mediating the ubiquitination and subsequent degradation of Wnt receptor complex components Frizzled and LRP6. Acts on both canonical and non-canonical Wnt signaling pathway. Acts as a tumor suppressor in the intestinal stem cell zone by inhibiting the Wnt

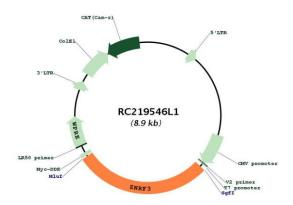
signaling pathway, thereby resticting the size of the intestinal stem cell zone

(PubMed:22575959). Along with RSPO2 and RNF43, constitutes a master switch that governs

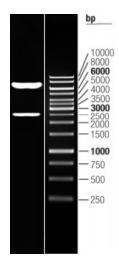
limb specification (By similarity).[UniProtKB/Swiss-Prot Function]



Product images:



Circular map for RC219546L1



Double digestion of RC219546L1 using Sgfl and Mlul $\,$