

Product datasheet for RC219458L1

9620 Medical Center Drive, Ste 200 Rockville, MD 20850, US Phone: +1-888-267-4436 https://www.origene.com techsupport@origene.com EU: info-de@origene.com

CN: techsupport@origene.cn

OriGene Technologies, Inc.

CD272 (BTLA) (NM_181780) Human Tagged Lenti ORF Clone

Product data:

Product Type: Expression Plasmids

Product Name: CD272 (BTLA) (NM_181780) Human Tagged Lenti ORF Clone

Tag: Myc-DDK
Symbol: CD272

Synonyms: BTLA1; CD272

Mammalian Cell None

Selection:

Vector:pLenti-C-Myc-DDK (PS100064)E. coli Selection:Chloramphenicol (34 ug/mL)

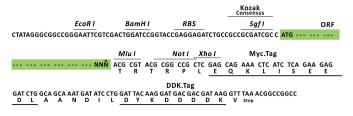
ORF Nucleotide The ORF insert of this clone is exactly the same as(RC219458).

Sequence:

Restriction Sites: Sgfl-Mlul

Cloning Scheme:





st The last codon before the Stop codon of the ORF.

ACCN: NM_181780

ORF Size: 867 bp



CD272 (BTLA) (NM_181780) Human Tagged Lenti ORF Clone - RC219458L1

OTI Disclaimer: The molecular sequence of this clone aligns with the gene accession number as a point of

reference only. However, individual transcript sequences of the same gene can differ through naturally occurring variations (e.g. polymorphisms), each with its own valid existence. This clone is substantially in agreement with the reference, but a complete review of all prevailing

variants is recommended prior to use. More info

OTI Annotation: This clone was engineered to express the complete ORF with an expression tag. Expression

varies depending on the nature of the gene.

Components: The ORF clone is ion-exchange column purified and shipped in a 2D barcoded Matrix tube

containing 10ug of transfection-ready, dried plasmid DNA (reconstitute with 100 ul of water).

Reconstitution Method: 1. Centrifuge at 5,000xg for 5min.

2. Carefully open the tube and add 100ul of sterile water to dissolve the DNA.

3. Close the tube and incubate for 10 minutes at room temperature.

4. Briefly vortex the tube and then do a quick spin (less than 5000xg) to concentrate the liquid

at the bottom.

5. Store the suspended plasmid at -20°C. The DNA is stable for at least one year from date of

shipping when stored at -20°C.

RefSeq: <u>NM 181780.2</u>

RefSeq Size: 1239 bp
RefSeq ORF: 870 bp
Locus ID: 151888

UniProt ID: Q7Z6A9

Cytogenetics: 3q13.2

Protein Families: Transmembrane

MW: 32.6 kDa

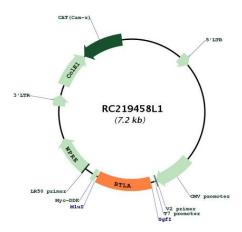
Gene Summary: This gene encodes a member of the immunoglobulin superfamily. The encoded protein

contains a single immunoglobulin (Ig) domain and is a receptor that relays inhibitory signals to suppress the immune response. Alternative splicing results in multiple transcript variants. Polymorphisms in this gene have been associated with an increased risk of rheumatoid

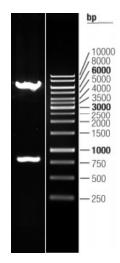
arthritis. [provided by RefSeq, Aug 2011]



Product images:



Circular map for RC219458L1



Double digestion of RC219458L1 using Sgfl and Mlul