

Product datasheet for RC219340L4

NFAT5 (NM_138714) Human Tagged Lenti ORF Clone

Product data:

Product Type: Expression Plasmids

Product Name: NFAT5 (NM_138714) Human Tagged Lenti ORF Clone

Tag: mGFP Symbol: NFAT5

Synonyms: NF-AT5; NFATL1; NFATZ; OREBP; TONEBP

Mammalian Cell Puromycin

Selection:

Vector: pLenti-C-mGFP-P2A-Puro (PS100093)

E. coli Selection: Chloramphenicol (34 ug/mL)

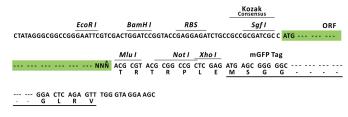
ORF Nucleotide The ORF insert of this clone is exactly the same as(RC219340).

Sequence:

Restriction Sites: Sgfl-Mlul

Cloning Scheme:





^{*} The last codon before the Stop codon of the ORF

ACCN: NM_138714

ORF Size: 4365 bp



OriGene Technologies, Inc. 9620 Medical Center Drive, Ste 200

CN: techsupport@origene.cn

Rockville, MD 20850, US Phone: +1-888-267-4436 https://www.origene.com techsupport@origene.com EU: info-de@origene.com



NFAT5 (NM_138714) Human Tagged Lenti ORF Clone - RC219340L4

OTI Disclaimer: The molecular sequence of this clone aligns with the gene accession number as a point of

reference only. However, individual transcript sequences of the same gene can differ through naturally occurring variations (e.g. polymorphisms), each with its own valid existence. This clone is substantially in agreement with the reference, but a complete review of all prevailing

variants is recommended prior to use. More info

OTI Annotation: This clone was engineered to express the complete ORF with an expression tag. Expression

varies depending on the nature of the gene.

Components: The ORF clone is ion-exchange column purified and shipped in a 2D barcoded Matrix tube

containing 10ug of transfection-ready, dried plasmid DNA (reconstitute with 100 ul of water).

Reconstitution Method: 1. Centrifuge at 5,000xg for 5min.

2. Carefully open the tube and add 100ul of sterile water to dissolve the DNA.

3. Close the tube and incubate for 10 minutes at room temperature.

4. Briefly vortex the tube and then do a quick spin (less than 5000xg) to concentrate the liquid

at the bottom.

5. Store the suspended plasmid at -20°C. The DNA is stable for at least one year from date of

shipping when stored at -20°C.

RefSeq: <u>NM 138714.2</u>

RefSeq Size: 14239 bp

RefSeq ORF: 4368 bp

Locus ID: 10725

UniProt ID: <u>094916</u>

Cytogenetics: 16q22.1

Domains: IPT

Protein Families: Druggable Genome, Transcription Factors

Protein Pathways: Axon guidance, B cell receptor signaling pathway, Natural killer cell mediated cytotoxicity, T

cell receptor signaling pathway, VEGF signaling pathway, Wnt signaling pathway

MW: 157.8 kDa

Gene Summary: The product of this gene is a member of the nuclear factors of activated T cells family of

transcription factors. Proteins belonging to this family play a central role in inducible gene transcription during the immune response. This protein regulates gene expression induced by osmotic stress in mammalian cells. Unlike monomeric members of this protein family, this

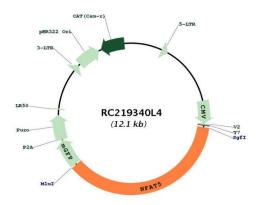
protein exists as a homodimer and forms stable dimers with DNA elements. Multiple

transcript variants encoding different isoforms have been found for this gene. [provided by

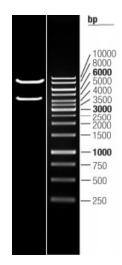
RefSeq, Jul 2008]



Product images:



Circular map for RC219340L4



Double digestion of RC219340L4 using Sgfl and Mlul