

### Product datasheet for RC219080L4

#### 9620 Medical Center Drive, Ste 200 Rockville, MD 20850, US Phone: +1-888-267-4436 https://www.origene.com techsupport@origene.com EU: info-de@origene.com

CN: techsupport@origene.cn

OriGene Technologies, Inc.

## **OPLAH (NM\_017570) Human Tagged Lenti ORF Clone**

**Product data:** 

**Product Type:** Expression Plasmids

**Product Name:** OPLAH (NM\_017570) Human Tagged Lenti ORF Clone

Tag: mGFP Symbol: OPLAH

Synonyms: 5-Opase; OPLA; OPLAHD

Mammalian Cell Puromycin

Selection:

**Vector:** pLenti-C-mGFP-P2A-Puro (PS100093)


E. coli Selection: Chloramphenicol (34 ug/mL)

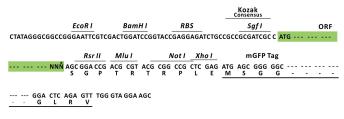
ORF Nucleotide The ORF insert of this clone is exactly the same as(RC219080).

Sequence:

**Restriction Sites:** Sgfl-Rsrll

**Cloning Scheme:** 





<sup>\*</sup> The last codon before the Stop codon of the ORF

**ACCN:** NM\_017570

ORF Size: 3864 bp





#### OPLAH (NM\_017570) Human Tagged Lenti ORF Clone - RC219080L4

**OTI Disclaimer:** The molecular sequence of this clone aligns with the gene accession number as a point of

reference only. However, individual transcript sequences of the same gene can differ through naturally occurring variations (e.g. polymorphisms), each with its own valid existence. This clone is substantially in agreement with the reference, but a complete review of all prevailing

variants is recommended prior to use. More info

**OTI Annotation:** This clone was engineered to express the complete ORF with an expression tag. Expression

varies depending on the nature of the gene.

**Components:** The ORF clone is ion-exchange column purified and shipped in a 2D barcoded Matrix tube

containing 10ug of transfection-ready, dried plasmid DNA (reconstitute with 100 ul of water).

**Reconstitution Method:** 1. Centrifuge at 5,000xg for 5min.

2. Carefully open the tube and add 100ul of sterile water to dissolve the DNA.

3. Close the tube and incubate for 10 minutes at room temperature.

4. Briefly vortex the tube and then do a quick spin (less than 5000xg) to concentrate the liquid

at the bottom.

5. Store the suspended plasmid at -20°C. The DNA is stable for at least one year from date of

shipping when stored at -20°C.

**RefSeq:** <u>NM 017570.1</u>

 RefSeq Size:
 3944 bp

 RefSeq ORF:
 3867 bp

 Locus ID:
 26873

 UniProt ID:
 014841

 Cytogenetics:
 8q24.3

**Protein Pathways:** Glutathione metabolism

**MW:** 137.3 kDa

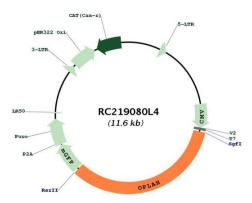
**Gene Summary:** The protein encoded by this gene acts as a homodimer, using ATP hydrolysis to catalyze the

conversion of 5-oxo-L-proline to L-glutamate. Defects in this gene are a cause of 5-

oxoprolinase deficiency (OPLAHD). [provided by RefSeq, Jun 2012]



# **Product images:**



Circular map for RC219080L4