

Product datasheet for RC218928L4

9620 Medical Center Drive, Ste 200 Rockville, MD 20850, US Phone: +1-888-267-4436 https://www.origene.com techsupport@origene.com EU: info-de@origene.com CN: techsupport@origene.cn

OriGene Technologies, Inc.

ASCL4 (NM_203436) Human Tagged Lenti ORF Clone

Product data:

Product Type: Expression Plasmids

Product Name: ASCL4 (NM_203436) Human Tagged Lenti ORF Clone

Tag: mGFP Symbol: ASCL4

Synonyms: ASH-4; bHLHa44; HASH4

Mammalian Cell Puromycin

Selection:

Vector: pLenti-C-mGFP-P2A-Puro (PS100093)


E. coli Selection: Chloramphenicol (34 ug/mL)

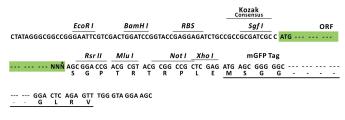
ORF Nucleotide The ORF insert of this clone is exactly the same as(RC218928).

Sequence:

Restriction Sites: Sgfl-Rsrll

Cloning Scheme:





 $[\]ensuremath{^*}$ The last codon before the Stop codon of the ORF.

ACCN: NM_203436

ORF Size: 519 bp





ASCL4 (NM_203436) Human Tagged Lenti ORF Clone - RC218928L4

OTI Disclaimer: The molecular sequence of this clone aligns with the gene accession number as a point of

reference only. However, individual transcript sequences of the same gene can differ through naturally occurring variations (e.g. polymorphisms), each with its own valid existence. This clone is substantially in agreement with the reference, but a complete review of all prevailing

variants is recommended prior to use. More info

OTI Annotation: This clone was engineered to express the complete ORF with an expression tag. Expression

varies depending on the nature of the gene.

Components: The ORF clone is ion-exchange column purified and shipped in a 2D barcoded Matrix tube

containing 10ug of transfection-ready, dried plasmid DNA (reconstitute with 100 ul of water).

Reconstitution Method: 1. Centrifuge at 5,000xg for 5min.

2. Carefully open the tube and add 100ul of sterile water to dissolve the DNA.

3. Close the tube and incubate for 10 minutes at room temperature.

4. Briefly vortex the tube and then do a quick spin (less than 5000xg) to concentrate the liquid

at the bottom.

5. Store the suspended plasmid at -20°C. The DNA is stable for at least one year from date of

shipping when stored at -20°C.

RefSeq: <u>NM 203436.2</u>, <u>NP 982260.2</u>

 RefSeq Size:
 2260 bp

 RefSeq ORF:
 519 bp

 Locus ID:
 121549

 UniProt ID:
 06XD76

Cytogenetics: 12q23.3

MW: 19.4 kDa

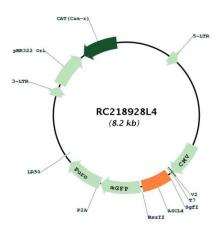
Gene Summary: Basic helix-loop-helix transcription factors, such as ASCL4, are essential for the determination

of cell fate and the development and differentiation of numerous tissues (Jonsson et al., 2004

[PubMed 15475265]).[supplied by OMIM, Mar 2008]



Product images:



Circular map for RC218928L4