

## **Product datasheet for RC218703L3**

#### 9620 Medical Center Drive, Ste 200 Rockville, MD 20850, US Phone: +1-888-267-4436 https://www.origene.com

OriGene Technologies, Inc.

techsupport@origene.com EU: info-de@origene.com CN: techsupport@origene.cn

### ZNF423 (NM\_015069) Human Tagged Lenti ORF Clone

**Product data:** 

**Product Type:** Expression Plasmids

**Product Name:** ZNF423 (NM\_015069) Human Tagged Lenti ORF Clone

Tag: Myc-DDK Symbol: ZNF423

Synonyms: Ebfaz; hOAZ; JBTS19; NPHP14; OAZ; Roaz; Zfp104; ZFP423

Mammalian Cell Puromycin

Selection:

**Vector:** pLenti-C-Myc-DDK-P2A-Puro (PS100092)

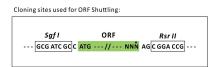
E. coli Selection: Chloramphenicol (34 ug/mL)

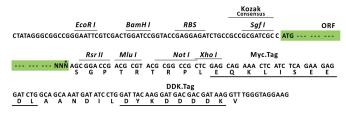
ORF Nucleotide The ORF insert of this clone is exactly the same as(RC218703).

Sequence:

**Restriction Sites:** Sgfl-Rsrll

**Cloning Scheme:** 





 $<sup>\</sup>ensuremath{^*}$  The last codon before the Stop codon of the ORF.

**ACCN:** NM\_015069

ORF Size: 3861 bp





#### ZNF423 (NM\_015069) Human Tagged Lenti ORF Clone - RC218703L3

**OTI Disclaimer:** The molecular sequence of this clone aligns with the gene accession number as a point of

reference only. However, individual transcript sequences of the same gene can differ through naturally occurring variations (e.g. polymorphisms), each with its own valid existence. This clone is substantially in agreement with the reference, but a complete review of all prevailing

variants is recommended prior to use. More info

**OTI Annotation:** This clone was engineered to express the complete ORF with an expression tag. Expression

varies depending on the nature of the gene.

**Components:** The ORF clone is ion-exchange column purified and shipped in a 2D barcoded Matrix tube

containing 10ug of transfection-ready, dried plasmid DNA (reconstitute with 100 ul of water).

**Reconstitution Method:** 1. Centrifuge at 5,000xg for 5min.

2. Carefully open the tube and add 100ul of sterile water to dissolve the DNA.

3. Close the tube and incubate for 10 minutes at room temperature.

4. Briefly vortex the tube and then do a quick spin (less than 5000xg) to concentrate the liquid

at the bottom.

5. Store the suspended plasmid at -20°C. The DNA is stable for at least one year from date of

shipping when stored at -20°C.

**RefSeq:** <u>NM 015069.2</u>

 RefSeq Size:
 4846 bp

 RefSeq ORF:
 3855 bp

 Locus ID:
 23090

 UniProt ID:
 Q2M1K9

Cytogenetics: 16q12.1

**Domains:** zf-C2H2 **MW:** 144.8 kDa

**Gene Summary:** The protein encoded by this gene is a nuclear protein that belongs to the family of Kruppel-

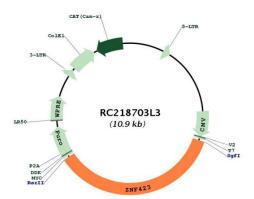
like C2H2 zinc finger proteins. It functions as a DNA-binding transcription factor by using distinct zinc fingers in different signaling pathways. Thus, it is thought that this gene may have

multiple roles in signal transduction during development. Mutations in this gene are associated with nephronophthisis-14 and Joubert syndrome-19. Alternatively spliced transcript variants encoding different isoforms have been found for this gene. [provided by

RefSeq, Oct 2012]



# **Product images:**



Circular map for RC218703L3