

Product datasheet for RC218690L3

Phone: +1-888-267-4436 https://www.origene.com techsupport@origene.com EU: info-de@origene.com

Rockville, MD 20850, US

CN: techsupport@origene.cn

OriGene Technologies, Inc. 9620 Medical Center Drive, Ste 200

NFX1 (NM_147133) Human Tagged Lenti ORF Clone

Product data:

Product Type: Expression Plasmids

Product Name: NFX1 (NM_147133) Human Tagged Lenti ORF Clone

Tag: Myc-DDK

Symbol: NFX1

Synonyms: NFX2; TEG-42; Tex42

Mammalian Cell Puromycin

Selection:

Vector: pLenti-C-Myc-DDK-P2A-Puro (PS100092)

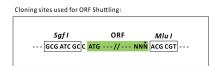
E. coli Selection: Chloramphenicol (34 ug/mL)

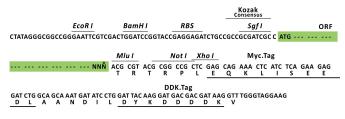
ORF Nucleotide The ORF insert of this clone is exactly the same as(RC218690).

Sgfl-Mlul

Sequence:

Restriction Sites: Cloning Scheme:





^{*} The last codon before the Stop codon of the ORF.

ACCN: NM_147133

ORF Size: 3072 bp





NFX1 (NM_147133) Human Tagged Lenti ORF Clone - RC218690L3

OTI Disclaimer: The molecular sequence of this clone aligns with the gene accession number as a point of

reference only. However, individual transcript sequences of the same gene can differ through naturally occurring variations (e.g. polymorphisms), each with its own valid existence. This clone is substantially in agreement with the reference, but a complete review of all prevailing

variants is recommended prior to use. More info

OTI Annotation: This clone was engineered to express the complete ORF with an expression tag. Expression

varies depending on the nature of the gene.

Components: The ORF clone is ion-exchange column purified and shipped in a 2D barcoded Matrix tube

containing 10ug of transfection-ready, dried plasmid DNA (reconstitute with 100 ul of water).

Reconstitution Method: 1. Centrifuge at 5,000xg for 5min.

2. Carefully open the tube and add 100ul of sterile water to dissolve the DNA.

3. Close the tube and incubate for 10 minutes at room temperature.

4. Briefly vortex the tube and then do a quick spin (less than 5000xg) to concentrate the liquid

at the bottom.

5. Store the suspended plasmid at -20°C. The DNA is stable for at least one year from date of

shipping when stored at -20°C.

RefSeq: <u>NM 147133.2</u>, <u>NP 667344.1</u>

 RefSeq Size:
 3588 bp

 RefSeq ORF:
 3075 bp

 Locus ID:
 4799

 Cytogenetics:
 9p13.3

Domains: zf-NF-X1

Protein Families: Druggable Genome, Transcription Factors

MW: 113.6 kDa

Gene Summary: MHC class II gene expression is controlled primarily at the transcriptional level by

transcription factors that bind to the X and Y boxes, two highly conserved elements in the

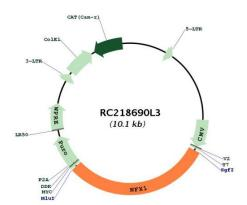
proximal promoter of MHC class II genes. The protein encoded by this gene is a

transcriptional repressor capable of binding to the conserved X box motif of HLA-DRA and other MHC class II genes in vitro. The protein may play a role in regulating the duration of an inflammatory response by limiting the period in which class II MHC molecules are induced by IFN-gamma. Three alternative splice variants, each of which encodes a different isoform, have

been identified. [provided by RefSeq, Jul 2008]



Product images:



Circular map for RC218690L3