

## **Product datasheet for RC218645L3**

### 9620 Medical Center Drive, Ste 200 Rockville, MD 20850, US Phone: +1-888-267-4436 https://www.origene.com techsupport@origene.com EU: info-de@origene.com

CN: techsupport@origene.cn

OriGene Technologies, Inc.

## TCEA1 (NM\_201437) Human Tagged Lenti ORF Clone

**Product data:** 

**Product Type:** Expression Plasmids

**Product Name:** TCEA1 (NM\_201437) Human Tagged Lenti ORF Clone

Tag: Myc-DDK

Symbol: TCEA1

**Synonyms:** GTF2S; SII; TCEA; TF2S; TFIIS

Mammalian Cell Puromycin

Selection:

**Vector:** pLenti-C-Myc-DDK-P2A-Puro (PS100092)

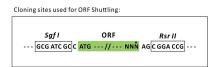
E. coli Selection: Chloramphenicol (34 ug/mL)

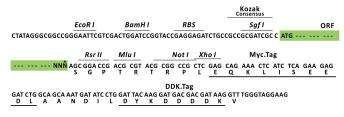
**ORF Nucleotide** The ORF insert of this clone is exactly the same as(RC218645).

Sequence:

**Restriction Sites:** Sgfl-Rsrll

**Cloning Scheme:** 





<sup>\*</sup> The last codon before the Stop codon of the ORF.

**ACCN:** NM\_201437

ORF Size: 840 bp





#### TCEA1 (NM\_201437) Human Tagged Lenti ORF Clone - RC218645L3

**OTI Disclaimer:** The molecular sequence of this clone aligns with the gene accession number as a point of

reference only. However, individual transcript sequences of the same gene can differ through naturally occurring variations (e.g. polymorphisms), each with its own valid existence. This clone is substantially in agreement with the reference, but a complete review of all prevailing

variants is recommended prior to use. More info

**OTI Annotation:** This clone was engineered to express the complete ORF with an expression tag. Expression

varies depending on the nature of the gene.

**Components:** The ORF clone is ion-exchange column purified and shipped in a 2D barcoded Matrix tube

containing 10ug of transfection-ready, dried plasmid DNA (reconstitute with 100 ul of water).

**Reconstitution Method:** 1. Centrifuge at 5,000xg for 5min.

2. Carefully open the tube and add 100ul of sterile water to dissolve the DNA.

3. Close the tube and incubate for 10 minutes at room temperature.

4. Briefly vortex the tube and then do a quick spin (less than 5000xg) to concentrate the liquid

at the bottom.

5. Store the suspended plasmid at -20°C. The DNA is stable for at least one year from date of

shipping when stored at -20°C.

**RefSeq:** <u>NM 201437.1</u>

 RefSeq Size:
 2721 bp

 RefSeq ORF:
 843 bp

 Locus ID:
 6917

 UniProt ID:
 P23193

Cytogenetics: 8q11.23

**Protein Families:** Transcription Factors

**MW:** 31.5 kDa

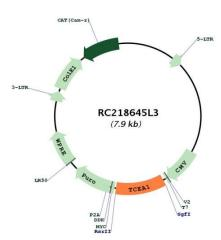
**Gene Summary:** Necessary for efficient RNA polymerase II transcription elongation past template-encoded

arresting sites. The arresting sites in DNA have the property of trapping a certain fraction of elongating RNA polymerases that pass through, resulting in locked ternary complexes. Cleavage of the nascent transcript by S-II allows the resumption of elongation from the new

3'-terminus.[UniProtKB/Swiss-Prot Function]



# **Product images:**



Circular map for RC218645L3