

### **Product datasheet for RC218590L1**

# PRMT2 (NM 001535) Human Tagged Lenti ORF Clone

#### **Product data:**

**Product Type:** Expression Plasmids

Product Name: PRMT2 (NM 001535) Human Tagged Lenti ORF Clone

Tag: Myc-DDK
Symbol: PRMT2
Synonyms: HRMT1L1

Mammalian Cell None

Selection:

Vector:pLenti-C-Myc-DDK (PS100064)E. coli Selection:Chloramphenicol (34 ug/mL)

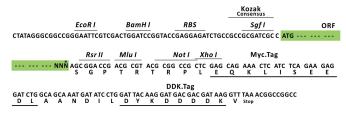
**ORF Nucleotide** The ORF insert of this clone is exactly the same as(RC218590).

Sequence:

**Restriction Sites:** Sgfl-Rsrll

**Cloning Scheme:** 





<sup>\*</sup> The last codon before the Stop codon of the ORF.

**ACCN:** NM\_001535

ORF Size: 1299 bp



**OriGene Technologies, Inc.** 9620 Medical Center Drive, Ste 200

CN: techsupport@origene.cn

Rockville, MD 20850, US Phone: +1-888-267-4436 https://www.origene.com techsupport@origene.com EU: info-de@origene.com



#### PRMT2 (NM\_001535) Human Tagged Lenti ORF Clone - RC218590L1

**OTI Disclaimer:** The molecular sequence of this clone aligns with the gene accession number as a point of

reference only. However, individual transcript sequences of the same gene can differ through naturally occurring variations (e.g. polymorphisms), each with its own valid existence. This clone is substantially in agreement with the reference, but a complete review of all prevailing

variants is recommended prior to use. More info

**OTI Annotation:** This clone was engineered to express the complete ORF with an expression tag. Expression

varies depending on the nature of the gene.

**Components:** The ORF clone is ion-exchange column purified and shipped in a 2D barcoded Matrix tube

containing 10ug of transfection-ready, dried plasmid DNA (reconstitute with 100 ul of water).

**Reconstitution Method:** 1. Centrifuge at 5,000xg for 5min.

2. Carefully open the tube and add 100ul of sterile water to dissolve the DNA.

3. Close the tube and incubate for 10 minutes at room temperature.

4. Briefly vortex the tube and then do a quick spin (less than 5000xg) to concentrate the liquid

at the bottom.

5. Store the suspended plasmid at -20°C. The DNA is stable for at least one year from date of

shipping when stored at -20°C.

**RefSeq:** <u>NM 001535.2</u>

 RefSeq Size:
 2140 bp

 RefSeq ORF:
 1302 bp

 Locus ID:
 3275

 UniProt ID:
 P55345

Cytogenetics: 21q22.3

**Domains:** SH3

**Protein Families:** Druggable Genome

**MW:** 48.9 kDa

**Gene Summary:** Arginine methyltransferase that methylates the guanidino nitrogens of arginyl residues in

proteins such as STAT3, FBL, histone H4. Acts as a coactivator (with NCOA2) of the androgen receptor (AR)-mediated transactivation. Acts as a coactivator (with estrogen) of estrogen

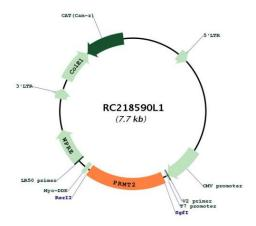
receptor (ER)-mediated transactivation. Enhances PGR, PPARG, RARA-mediated

transactivation. May inhibit NF-kappa-B transcription and promote apoptosis. Represses E2F1 transcriptional activity (in a RB1-dependent manner). May be involved in growth regulation.

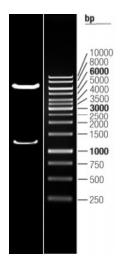
[UniProtKB/Swiss-Prot Function]



## **Product images:**



Circular map for RC218590L1



Double digestion of RC218590L1 using Sgfl and Rsrll