

Product datasheet for RC218562L2

9620 Medical Center Drive, Ste 200 Rockville, MD 20850, US Phone: +1-888-267-4436 https://www.origene.com techsupport@origene.com EU: info-de@origene.com CN: techsupport@origene.cn

OriGene Technologies, Inc.

SLIT1 (NM_003061) Human Tagged Lenti ORF Clone

Product data:

Product Type: Expression Plasmids

Product Name: SLIT1 (NM_003061) Human Tagged Lenti ORF Clone

Tag: mGFP Symbol: SLIT1

Synonyms: MEGF4; SLIL1; SLIT-1; SLIT3

Mammalian Cell None

Selection:

Vector: pLenti-C-mGFP (PS100071)

E. coli Selection: Chloramphenicol (34 ug/mL)

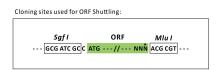
ORF Nucleotide

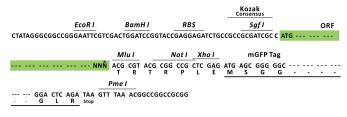
The ORF insert of this clone is exactly the same as(RC218562).

Sequence:

Restriction Sites: Sgfl-Mlul

Cloning Scheme:





st The last codon before the Stop codon of the ORF.

ACCN: NM_003061

ORF Size: 4602 bp



SLIT1 (NM_003061) Human Tagged Lenti ORF Clone - RC218562L2

OTI Disclaimer: The molecular sequence of this clone aligns with the gene accession number as a point of

reference only. However, individual transcript sequences of the same gene can differ through naturally occurring variations (e.g. polymorphisms), each with its own valid existence. This clone is substantially in agreement with the reference, but a complete review of all prevailing

variants is recommended prior to use. More info

OTI Annotation: This clone was engineered to express the complete ORF with an expression tag. Expression

varies depending on the nature of the gene.

Components: The ORF clone is ion-exchange column purified and shipped in a 2D barcoded Matrix tube

containing 10ug of transfection-ready, dried plasmid DNA (reconstitute with 100 ul of water).

Reconstitution Method: 1. Centrifuge at 5,000xg for 5min.

2. Carefully open the tube and add 100ul of sterile water to dissolve the DNA.

3. Close the tube and incubate for 10 minutes at room temperature.

4. Briefly vortex the tube and then do a quick spin (less than 5000xg) to concentrate the liquid

at the bottom.

5. Store the suspended plasmid at -20°C. The DNA is stable for at least one year from date of

shipping when stored at -20°C.

RefSeq: <u>NM 003061.1</u>, <u>NP 003052.1</u>

 RefSeq Size:
 5094 bp

 RefSeq ORF:
 4605 bp

 Locus ID:
 6585

 UniProt ID:
 075093

Cytogenetics: 10q24.1

Protein Families: Druggable Genome

Protein Pathways: Axon guidance

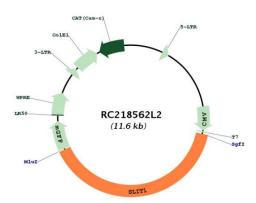
MW: 167.7 kDa

Gene Summary: Thought to act as molecular guidance cue in cellular migration, and function appears to be

mediated by interaction with roundabout homolog receptors. During neural development involved in axonal navigation at the ventral midline of the neural tube and projection of axons to different regions (By similarity). SLIT1 and SLIT2 together seem to be essential for midline guidance in the forebrain by acting as repulsive signal preventing inappropriate midline crossing by axons projecting from the olfactory bulb.[UniProtKB/Swiss-Prot Function]



Product images:



Circular map for RC218562L2