

Product datasheet for RC218508L4

OriGene Technologies, Inc.

9620 Medical Center Drive, Ste 200 Rockville, MD 20850, US Phone: +1-888-267-4436 https://www.origene.com techsupport@origene.com EU: info-de@origene.com CN: techsupport@origene.cn

Myosin IIIB (MYO3B) (NM_138995) Human Tagged Lenti ORF Clone

Product data:

Product Type: Expression Plasmids

Product Name: Myosin IIIB (MYO3B) (NM_138995) Human Tagged Lenti ORF Clone

Tag: mGFP

Symbol: Myosin IIIB

Mammalian Cell Puromycin

Selection:

·

Vector: pLenti-C-mGFP-P2A-Puro (PS100093)

E. coli Selection: Chloramphenicol (34 ug/mL)

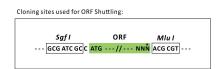
ORF Nucleotide

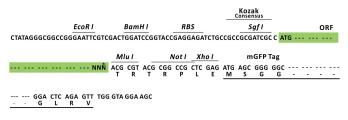
The ORF insert of this clone is exactly the same as(RC218508).

Sequence:

Restriction Sites: Sgfl-Mlul

Cloning Scheme:



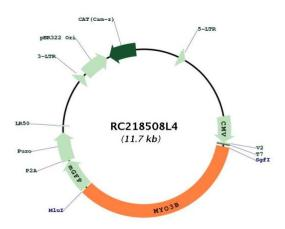


^{*} The last codon before the Stop codon of the ORF.





Plasmid Map:



ACCN: NM_138995

ORF Size: 4023 bp

OTI Disclaimer: The molecular sequence of this clone aligns with the gene accession number as a point of

reference only. However, individual transcript sequences of the same gene can differ through naturally occurring variations (e.g. polymorphisms), each with its own valid existence. This clone is substantially in agreement with the reference, but a complete review of all prevailing

variants is recommended prior to use. More info

OTI Annotation: This clone was engineered to express the complete ORF with an expression tag. Expression

varies depending on the nature of the gene.

Components: The ORF clone is ion-exchange column purified and shipped in a 2D barcoded Matrix tube

containing 10ug of transfection-ready, dried plasmid DNA (reconstitute with 100 ul of water).

Reconstitution Method: 1. Centrifuge at 5,000xg for 5min.

2. Carefully open the tube and add 100ul of sterile water to dissolve the DNA.

3. Close the tube and incubate for 10 minutes at room temperature.

4. Briefly vortex the tube and then do a quick spin (less than 5000xg) to concentrate the liquid

at the bottom.

5. Store the suspended plasmid at -20°C. The DNA is stable for at least one year from date of

shipping when stored at -20°C.

RefSeq: <u>NM 138995.2</u>, <u>NP 620482.2</u>

RefSeq Size: 5529 bp



Myosin IIIB (MYO3B) (NM_138995) Human Tagged Lenti ORF Clone - RC218508L4

 RefSeq ORF:
 4026 bp

 Locus ID:
 140469

 UniProt ID:
 Q8WXR4

 Cytogenetics:
 2q31.1

Protein Families: Druggable Genome, Protein Kinase

MW: 151.6 kDa

Gene Summary: This gene encodes one of the class III myosins. Myosins are ATPases, activated by actin, that

move along actin filaments in the cell. This class of myosins are characterized by an aminoterminal kinase domain and shown to be present in photoreceptors. Alternative splicing results in multiple transcript variants encoding different isoforms. [provided by RefSeq, Mar

2014]