

Product datasheet for RC218446

9620 Medical Center Drive, Ste 200 Rockville, MD 20850, US Phone: +1-888-267-4436 https://www.origene.com techsupport@origene.com EU: info-de@origene.com CN: techsupport@origene.cn

OriGene Technologies, Inc.

DEFB130A (NM_001037804) Human Tagged ORF Clone

Product data:

Product Type: Expression Plasmids

Product Name: DEFB130A (NM_001037804) Human Tagged ORF Clone

Tag: Myc-DDK
Symbol: DEFB130A

Synonyms: DEFB-30; DEFB30; DEFB130; DEFB130L

Mammalian Cell Neomycin

Selection:

Vector:pCMV6-Entry (PS100001)E. coli Selection:Kanamycin (25 ug/mL)

ORF Nucleotide >RC218446 representing NM_001037804
Sequence: Red=Cloning site Blue=ORF Green=Tags(s)

TTTTGTAATACGACTCACTATAGGGCCGGCCGGGAATTCGTCGACTGGATCCGGTACCGAGGAGATCTGCC

GCCGCGATCGCC

ACTCCGGTTCCCAAAGGAAAATCTCCT

ACGCGTACGCGGCCGCTCGAGCAGAAACTCATCTCAGAAGAGGGATCTGGCAGCAAATGATATCCTGGATT

ACAAGGATGACGACGATAAGGTTTAA

Protein Sequence: >RC218446 representing NM_001037804

Red=Cloning site Green=Tags(s)

MKLHSLISVLLLFVTLIPKGKTGVIPGQKQCIALKGVCRDKLCSTLDDTIGICNEGKKCCRRWWILEPYP

TPVPKGKSP

TRTRPLEQKLISEEDLAANDILDYKDDDDK**V**

Chromatograms: https://cdn.origene.com/chromatograms/mk8004 h11.zip

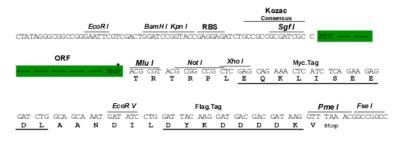
Restriction Sites: Sgfl-Mlul





Cloning Scheme:





^{*} The last codon before the Stop codon of the ORF

ACCN: NM_001037804

ORF Size: 237 bp

OTI Disclaimer: The molecular sequence of this clone aligns with the gene accession number as a point of

reference only. However, individual transcript sequences of the same gene can differ through naturally occurring variations (e.g. polymorphisms), each with its own valid existence. This clone is substantially in agreement with the reference, but a complete review of all prevailing

variants is recommended prior to use. More info

OTI Annotation: This clone was engineered to express the complete ORF with an expression tag. Expression

varies depending on the nature of the gene.

Components: The ORF clone is ion-exchange column purified and shipped in a 2D barcoded Matrix tube

containing 10ug of transfection-ready, dried plasmid DNA (reconstitute with 100 ul of water).

Reconstitution Method: 1. Centrifuge at 5,000xg for 5min.

2. Carefully open the tube and add 100ul of sterile water to dissolve the DNA.

3. Close the tube and incubate for 10 minutes at room temperature.

4. Briefly vortex the tube and then do a quick spin (less than 5000xg) to concentrate the liquid

at the bottom.

5. Store the suspended plasmid at -20°C. The DNA is stable for at least one year from date of

shipping when stored at -20°C.

RefSeq: <u>NM 001037804.1</u>, <u>NP 001032893.1</u>

RefSeq Size: 240 bp RefSeq ORF: 240 bp Locus ID: 245940

DEFB130A (NM_001037804) Human Tagged ORF Clone - RC218446

UniProt ID: P0DP74

Cytogenetics: 8p23.1

Protein Families: Secreted Protein

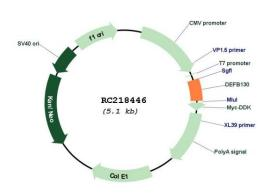
MW: 8.6 kDa

Gene Summary: Defensins are cysteine-rich cationic polypeptides that are important in the immunologic

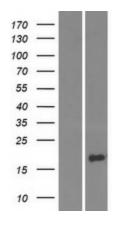
response to invading microorganisms. The antimicrobial protein encoded by this gene is secreted and is a member of the beta defensin protein family. Beta defensin genes are found in several clusters throughout the genome, with this gene mapping to a cluster at 8p23.

[provided by RefSeq, Nov 2014]

Product images:



Circular map for RC218446



Western blot validation of overexpression lysate (Cat# [LY421987]) using anti-DDK antibody (Cat# [TA50011-100]). Left: Cell lysates from untransfected HEK293T cells; Right: Cell lysates from HEK293T cells transfected with RC218446 using transfection reagent MegaTran 2.0 (Cat# [TT210002]).