

## **Product datasheet for RC218352L4**

#### 9620 Medical Center Drive, Ste 200 Rockville, MD 20850, US Phone: +1-888-267-4436 https://www.origene.com techsupport@origene.com EU: info-de@origene.com CN: techsupport@origene.cn

OriGene Technologies, Inc.

### VAV3 (NM\_001079874) Human Tagged Lenti ORF Clone

**Product data:** 

**Product Type:** Expression Plasmids

Product Name: VAV3 (NM\_001079874) Human Tagged Lenti ORF Clone

Tag: mGFP Symbol: VAV3

Mammalian Cell Puromycin

Selection:

Vector:

pLenti-C-mGFP-P2A-Puro (PS100093)

E. coli Selection: Chloramphenicol (34 ug/mL)

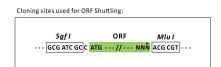
ORF Nucleotide The ORF

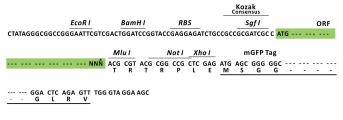
Sequence:

The ORF insert of this clone is exactly the same as(RC218352).

Restriction Sites: Sgfl-Mlul

**Cloning Scheme:** 





\* The last codon before the Stop codon of the ORF.

**ACCN:** NM\_001079874

ORF Size: 861 bp



### VAV3 (NM\_001079874) Human Tagged Lenti ORF Clone - RC218352L4

**OTI Disclaimer:** The molecular sequence of this clone aligns with the gene accession number as a point of

reference only. However, individual transcript sequences of the same gene can differ through naturally occurring variations (e.g. polymorphisms), each with its own valid existence. This clone is substantially in agreement with the reference, but a complete review of all prevailing

variants is recommended prior to use. More info

**OTI Annotation:** This clone was engineered to express the complete ORF with an expression tag. Expression

varies depending on the nature of the gene.

**Components:** The ORF clone is ion-exchange column purified and shipped in a 2D barcoded Matrix tube

containing 10ug of transfection-ready, dried plasmid DNA (reconstitute with 100 ul of water).

**Reconstitution Method:** 1. Centrifuge at 5,000xg for 5min.

2. Carefully open the tube and add 100ul of sterile water to dissolve the DNA.

3. Close the tube and incubate for 10 minutes at room temperature.

4. Briefly vortex the tube and then do a quick spin (less than 5000xg) to concentrate the liquid

at the bottom.

5. Store the suspended plasmid at -20°C. The DNA is stable for at least one year from date of

shipping when stored at -20°C.

RefSeq: <u>NM 001079874.1</u>

RefSeq Size: 3115 bp
RefSeq ORF: 864 bp
Locus ID: 10451
UniProt ID: Q9UKW4

Cytogenetics: 1p13.3

**Protein Families:** Druggable Genome

**Protein Pathways:** B cell receptor signaling pathway, Chemokine signaling pathway, Fc epsilon RI signaling

pathway, Fc gamma R-mediated phagocytosis, Focal adhesion, Leukocyte transendothelial migration, Natural killer cell mediated cytotoxicity, Regulation of actin cytoskeleton, T cell

receptor signaling pathway

MW: 32.4 kDa

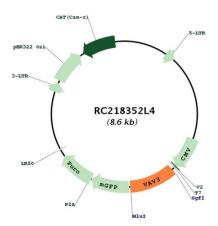
**Gene Summary:** This gene is a member of the VAV gene family. The VAV proteins are guanine nucleotide

exchange factors (GEFs) for Rho family GTPases that activate pathways leading to actin cytoskeletal rearrangements and transcriptional alterations. This gene product acts as a GEF preferentially for RhoG, RhoA, and to a lesser extent, RAC1, and it associates maximally with the nucleotide-free states of these GTPases. Alternatively spliced transcript variants encoding

different isoforms have been described for this gene. [provided by RefSeq, Jul 2008]



# **Product images:**



Circular map for RC218352L4