

OriGene Technologies, Inc.

9620 Medical Center Drive, Ste 200 Rockville, MD 20850, US Phone: +1-888-267-4436 https://www.origene.com techsupport@origene.com EU: info-de@origene.com CN: techsupport@origene.cn

Product datasheet for RC218099

Cytohesin 1 (CYTH1) (NM_017456) Human Tagged ORF Clone

Product data:

Product Type:	Expression Plasmids
Product Name:	Cytohesin 1 (CYTH1) (NM_017456) Human Tagged ORF Clone
Tag:	Myc-DDK
Symbol:	Cytohesin 1
Synonyms:	B2-1; CYTOHESIN-1; D17S811E; PSCD1; SEC7
Mammalian Cell Selection:	Neomycin
Vector:	pCMV6-Entry (PS100001)
E. coli Selection:	Kanamycin (25 ug/mL)
ORF Nucleotide Sequence:	<pre>>RC218099 representing NM_017456 Red=Cloning site Blue=ORF Green=Tags(s)</pre>
	TTTTGTAATACGACTCACTATAGGGCGGCCGGGAATTCGTCGACTGGATCCGGTACCGAGGAGATCTGCC GCC <mark>GCGATCGC</mark> C
	ATGGAGGAGGACGACAGCTACGTTCCCAGTGACCTGACAGCAGAGGAGCGTCAAGAACTGGAGAACATCC


CATCC GACGGAGAAAACAGGAGCTGCTGGCTGACATTCAGAGGCTGAAGGATGAGATAGCAGAAGTAGCTAATGA AAAAAATTTAATATGGACCCTAAAAAGGGGATCCAGTTCTTAATAGAGAACGACCTCCTGAAGAACACTT GTGAAGACATTGCCCAGTTCTTATATAAAGGCGAAGGGCTCAACAAGACAGCCATCGGCGACTACCTAGG GGAGAGAGATGAGTTTAATATCCAGGTTCTTCATGCATTTGTGGAGCTGCATGAGTTCACTGATCTTAAT CTCGTCCAGGCACTACGGCAGTTCCTGTGGAGCTTCCGGCTACCCGGAGAGGCCCAGAAGATCGACCGGA TGATGGAGGCGTTTGCCCAGCGATATTGTCAGTGCAATAATGGCGTGTTCCAGTCCACGGATACTTGTTA CGTCCTCTCTTTGCCATCATGTTGAACACCAGTCTGCACAACCCCAATGTCAAAGATAAGCCCACT GTGGAGAGGTTCATTGCCATGAACCGAGGCATCAATGATGGGGGAGACCTGCCGGAGGAGCTCCTCCGGA ATCTCTATGAGAGCATAAAAAATGAACCCTTTAAAATCCCAGAAGACGACGGGAATGACCTCACAC TTTCTTCAATCCAGACCGAGAAGGCTGGCTATTGAAACTCGGTGGCAGGGTAAAGACTTGGAAGAGACGC TGGTTCATTCTGACTGACAACTGCCTTTACTACTTTGAGTATACCACGGATAAGGAGCCCCGTGGAATCA TCCCTTTAGAGAATCTGAGTATCCGGGAAGTGGAGGACTCCAAAAAACCAAACTGCTTTGAGCTTTATAT CACACTGTTTACCGGATCTCAGCTCCGACGCCCGAGGAGGAGGAGGAGTGGATTAAGTGCATTAAAGCAG CCATCAGCAGGGACCCTTTCTACGAAATGCTCGCAGCACGGAAAAAGAAGGTCTCCTCCACGAAGCGACA С

ACGCGTACGCGGCCGCTCGAGCAGAAACTCATCTCAGAAGAGGATCTGGCAGCAAATGATATCCTGGATT ACAAGGATGACGACGATAAG**GTTTAA**



View online »

This product is to be used for laboratory only. Not for diagnostic or therapeutic use. ©2023 OriGene Technologies, Inc., 9620 Medical Center Drive, Ste 200, Rockville, MD 20850, US



ORF Size:

OTI Disclaimer:

1191 bp

Due to the inherent nature of this plasmid, standard methods to replicate additional amounts of DNA in E. coli are highly likely to result in mutations and/or rearrangements. Therefore, OriGene does not guarantee the capability to replicate this plasmid DNA. Additional amounts of DNA can be purchased from OriGene with batch-specific, full-sequence verification at a reduced cost. Please contact our customer care team at <u>custsupport@origene.com</u> or by calling 301.340.3188 option 3 for pricing and delivery.

The molecular sequence of this clone aligns with the gene accession number as a point of reference only. However, individual transcript sequences of the same gene can differ through naturally occurring variations (e.g. polymorphisms), each with its own valid existence. This clone is substantially in agreement with the reference, but a complete review of all prevailing variants is recommended prior to use. <u>More info</u>

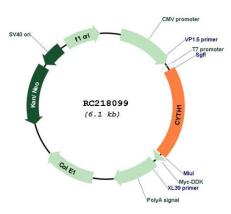
This product is to be used for laboratory only. Not for diagnostic or therapeutic use. ©2023 OriGene Technologies, Inc., 9620 Medical Center Drive, Ste 200, Rockville, MD 20850, US

OTI Annotation:	This clone was engineered to express the complete ORF with an expression tag. Expression varies depending on the nature of the gene.
Components:	The ORF clone is ion-exchange column purified and shipped in a 2D barcoded Matrix tube containing 10ug of transfection-ready, dried plasmid DNA (reconstitute with 100 ul of water).
Reconstitution Method:	 Centrifuge at 5,000xg for 5min. Carefully open the tube and add 100ul of sterile water to dissolve the DNA. Close the tube and incubate for 10 minutes at room temperature. Briefly vortex the tube and then do a quick spin (less than 5000xg) to concentrate the liquid at the bottom. Store the suspended plasmid at -20°C. The DNA is stable for at least one year from date of shipping when stored at -20°C.
RefSeq:	<u>NM 017456.4</u>
RefSeq Size:	3308 bp
RefSeq ORF:	1194 bp
Locus ID:	9267
UniProt ID:	<u>Q15438</u>
Cytogenetics:	17q25.3
Domains:	Sec7, PH
MW:	46.2 kDa
Gene Summary:	The protein encoded by this gene is a member of the PSCD family. Members of this family have identical structural organization that consists of an N-terminal coiled-coil motif, a central Sec7 domain, and a C-terminal pleckstrin homology (PH) domain. The coiled-coil motif is involved in homodimerization, the Sec7 domain contains guanine-nucleotide exchange protein activity, and the PH domain interacts with phospholipids and is responsible for association of PSCDs with membranes. Members of this family appear to mediate the regulation of protein sorting and membrane trafficking. This gene is highly expressed in natural killer and peripheral T cells, and regulates the adhesiveness of integrins at the plasma membrane of lymphocytes. A pseudogene of this gene has been defined on the X chromosome. Alternative splicing results in multiple transcript variants. [provided by RefSeq, May 2014]

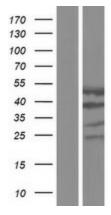
This product is to be used for laboratory only. Not for diagnostic or therapeutic use. ©2023 OriGene Technologies, Inc., 9620 Medical Center Drive, Ste 200, Rockville, MD 20850, US



Product images:



Circular map for RC218099



Western blot validation of overexpression lysate (Cat# [LY413760]) using anti-DDK antibody (Cat# [TA50011-100]). Left: Cell lysates from untransfected HEK293T cells; Right: Cell lysates from HEK293T cells transfected with RC218099 using transfection reagent MegaTran 2.0 (Cat# [TT210002]).

This product is to be used for laboratory only. Not for diagnostic or therapeutic use. ©2023 OriGene Technologies, Inc., 9620 Medical Center Drive, Ste 200, Rockville, MD 20850, US