

## Product datasheet for RC217986L4

#### 9620 Medical Center Drive, Ste 200 Rockville, MD 20850, US Phone: +1-888-267-4436 https://www.origene.com techsupport@origene.com EU: info-de@origene.com CN: techsupport@origene.cn

OriGene Technologies, Inc.

### PAIP1 (NM\_006451) Human Tagged Lenti ORF Clone

**Product data:** 

**Product Type:** Expression Plasmids

**Product Name:** PAIP1 (NM\_006451) Human Tagged Lenti ORF Clone

Tag: mGFP Symbol: PAIP1

Mammalian Cell Puromycin

Selection:

Vector:

pLenti-C-mGFP-P2A-Puro (PS100093)

E. coli Selection: Chloramphenicol (34 ug/mL)

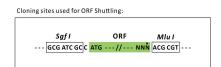
ORF Nucleotide The ORF insert of this clo

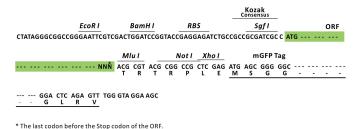
Sequence:

The ORF insert of this clone is exactly the same as(RC217986).

Restriction Sites: Sgfl-Mlul

**Cloning Scheme:** 





**ACCN:** NM\_006451

ORF Size: 1437 bp





#### PAIP1 (NM\_006451) Human Tagged Lenti ORF Clone - RC217986L4

**OTI Disclaimer:** The molecular sequence of this clone aligns with the gene accession number as a point of

reference only. However, individual transcript sequences of the same gene can differ through naturally occurring variations (e.g. polymorphisms), each with its own valid existence. This clone is substantially in agreement with the reference, but a complete review of all prevailing

variants is recommended prior to use. More info

**OTI Annotation:** This clone was engineered to express the complete ORF with an expression tag. Expression

varies depending on the nature of the gene.

**Components:** The ORF clone is ion-exchange column purified and shipped in a 2D barcoded Matrix tube

containing 10ug of transfection-ready, dried plasmid DNA (reconstitute with 100 ul of water).

**Reconstitution Method:** 1. Centrifuge at 5,000xg for 5min.

2. Carefully open the tube and add 100ul of sterile water to dissolve the DNA.

3. Close the tube and incubate for 10 minutes at room temperature.

4. Briefly vortex the tube and then do a quick spin (less than 5000xg) to concentrate the liquid

at the bottom.

5. Store the suspended plasmid at -20°C. The DNA is stable for at least one year from date of

shipping when stored at -20°C.

RefSeq: <u>NM 006451.4</u>

 RefSeq Size:
 2796 bp

 RefSeq ORF:
 1440 bp

 Locus ID:
 10605

 UniProt ID:
 Q9H074

Cytogenetics: 5p12

Domains: MIF4G

MW: 53.5 kDa

Gene Summary: The protein encoded by this gene interacts with poly(A)-binding protein and with the cap-

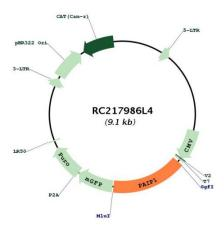
binding complex eIF4A. It is involved in translational initiation and protein biosynthesis. Overexpression of this gene in COS7 cells stimulates translation. Alternative splicing occurs at

this locus and three transcript variants encoding three distinct isoforms have been identified.

[provided by RefSeq, Jul 2008]



# **Product images:**



Circular map for RC217986L4