

#### Product datasheet for RC217541L4

#### OriGene Technologies, Inc.

9620 Medical Center Drive, Ste 200 Rockville, MD 20850, US Phone: +1-888-267-4436 https://www.origene.com techsupport@origene.com EU: info-de@origene.com CN: techsupport@origene.cn

### Asialoglycoprotein Receptor 2 (ASGR2) (NM\_080914) Human Tagged Lenti ORF Clone

**Product data:** 

**Product Type:** Expression Plasmids

**Product Name:** Asialoglycoprotein Receptor 2 (ASGR2) (NM\_080914) Human Tagged Lenti ORF Clone

Tag: mGFP

Symbol: Asialoglycoprotein Receptor 2

Synonyms: ASGP-R2; ASGPR2; CLEC4H2; HBXBP; HL-2

Mammalian Cell Puromycin

Selection:

Vector:

pLenti-C-mGFP-P2A-Puro (PS100093)

E. coli Selection: Chloramphenicol (34 ug/mL)

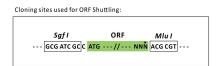
ORF Nucleotide The ORF insert of t

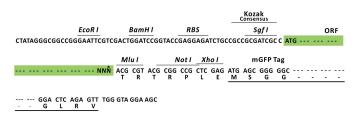
Sequence:

The ORF insert of this clone is exactly the same as(RC217541).

**Restriction Sites:** Sgfl-Mlul

**Cloning Scheme:** 





<sup>\*</sup> The last codon before the Stop codon of the ORF

**ACCN:** NM\_080914

ORF Size: 876 bp





# Asialoglycoprotein Receptor 2 (ASGR2) (NM\_080914) Human Tagged Lenti ORF Clone – RC217541L4

**OTI Disclaimer:** The molecular sequence of this clone aligns with the gene accession number as a point of

reference only. However, individual transcript sequences of the same gene can differ through naturally occurring variations (e.g. polymorphisms), each with its own valid existence. This clone is substantially in agreement with the reference, but a complete review of all prevailing

variants is recommended prior to use. More info

**OTI Annotation:** This clone was engineered to express the complete ORF with an expression tag. Expression

varies depending on the nature of the gene.

**Components:** The ORF clone is ion-exchange column purified and shipped in a 2D barcoded Matrix tube

containing 10ug of transfection-ready, dried plasmid DNA (reconstitute with 100 ul of water).

**Reconstitution Method:** 1. Centrifuge at 5,000xg for 5min.

2. Carefully open the tube and add 100ul of sterile water to dissolve the DNA.

3. Close the tube and incubate for 10 minutes at room temperature.

4. Briefly vortex the tube and then do a quick spin (less than 5000xg) to concentrate the liquid

at the bottom.

5. Store the suspended plasmid at -20°C. The DNA is stable for at least one year from date of

shipping when stored at -20°C.

RefSeq: <u>NM 080914.1</u>, <u>NP 550436.1</u>

RefSeq Size: 1202 bp RefSeq ORF: 879 bp

Locus ID: 433

 UniProt ID:
 P07307

 Cytogenetics:
 17p13.1

**Protein Families:** Druggable Genome, Transmembrane

MW: 32.9 kDa

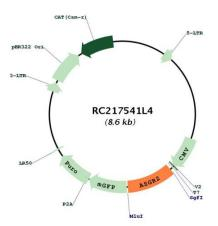
**Gene Summary:** This gene encodes a subunit of the asialoglycoprotein receptor. This receptor is a

transmembrane protein that plays a critical role in serum glycoprotein homeostasis by mediating the endocytosis and lysosomal degradation of glycoproteins with exposed terminal galactose or N-acetylgalactosamine residues. The asialoglycoprotein receptor may facilitate hepatic infection by multiple viruses including hepatitis B, and is also a target for liver-specific drug delivery. The asialoglycoprotein receptor is a hetero-oligomeric protein composed of major and minor subunits, which are encoded by different genes. The protein encoded by this gene is the less abundant minor subunit. Alternatively spliced transcript variants

encoding multiple isoforms have been observed for this gene. [provided by RefSeq, Jan 2011]



## **Product images:**



Circular map for RC217541L4