

Product datasheet for RC217500L3

9620 Medical Center Drive, Ste 200 Rockville, MD 20850, US Phone: +1-888-267-4436 https://www.origene.com techsupport@origene.com EU: info-de@origene.com

CN: techsupport@origene.cn

OriGene Technologies, Inc.

SAMD7 (NM_182610) Human Tagged Lenti ORF Clone

Product data:

Product Type: Expression Plasmids

Product Name: SAMD7 (NM_182610) Human Tagged Lenti ORF Clone

Tag:Myc-DDKSymbol:SAMD7

Mammalian Cell Puromycin

Selection:

Vector: pLenti-C-Myc-DDK-P2A-Puro (PS100092)

E. coli Selection: Chloramphenicol (34 ug/mL)

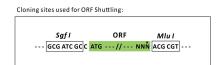
ORF Nucleotide

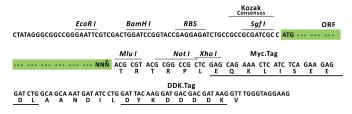
The ORF insert of this clone is exactly the same as(RC217500).

Sequence:

Restriction Sites: Sgfl-Mlul

Cloning Scheme:





^{*} The last codon before the Stop codon of the ORF.

ACCN: NM_182610

ORF Size: 1338 bp



SAMD7 (NM_182610) Human Tagged Lenti ORF Clone - RC217500L3

OTI Disclaimer: The molecular sequence of this clone aligns with the gene accession number as a point of

reference only. However, individual transcript sequences of the same gene can differ through naturally occurring variations (e.g. polymorphisms), each with its own valid existence. This clone is substantially in agreement with the reference, but a complete review of all prevailing

variants is recommended prior to use. More info

OTI Annotation: This clone was engineered to express the complete ORF with an expression tag. Expression

varies depending on the nature of the gene.

Components: The ORF clone is ion-exchange column purified and shipped in a 2D barcoded Matrix tube

containing 10ug of transfection-ready, dried plasmid DNA (reconstitute with 100 ul of water).

Reconstitution Method: 1. Centrifuge at 5,000xg for 5min.

2. Carefully open the tube and add 100ul of sterile water to dissolve the DNA.

3. Close the tube and incubate for 10 minutes at room temperature.

4. Briefly vortex the tube and then do a quick spin (less than 5000xg) to concentrate the liquid

at the bottom.

5. Store the suspended plasmid at -20°C. The DNA is stable for at least one year from date of

shipping when stored at -20°C.

RefSeq: <u>NM 182610.1</u>

 RefSeq Size:
 2281 bp

 RefSeq ORF:
 1341 bp

 Locus ID:
 344658

 UniProt ID:
 Q7Z3H4

 Cytogenetics:
 3q26.2

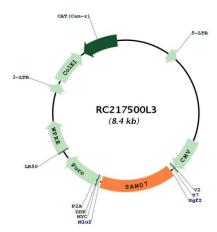
MW: 48.9 kDa

Gene Summary: Involved in the regulation of gene expression in the retina. It functions as a negative regulator

of CRX-controlled genes.[UniProtKB/Swiss-Prot Function]



Product images:



Circular map for RC217500L3