

Product datasheet for RC217271

HIGD1A (NM 001099669) Human Tagged ORF Clone

Product data:

Product Type: Expression Plasmids

Product Name: HIGD1A (NM_001099669) Human Tagged ORF Clone

Tag: Myc-DDK
Symbol: HIGD1A

Synonyms: HIG1; RCF1a

Mammalian Cell Neomycin

Selection:

Vector:pCMV6-Entry (PS100001)E. coli Selection:Kanamycin (25 ug/mL)

ORF Nucleotide >RC217271 ORF sequence

Sequence: Red=Cloning site Blue=ORF Green=Tags(s)

TTTTGTAATACGACTCACTATAGGGCGGCCGGGAATTCGTCGACTGGATCCGGTACCGAGGAGATCTGCC

GCCGCGATCGCC

ATGTCAACAGACACAGGTGTTTCCCTTCCTTCATATGAGGAAGATCAGGGATCAAAACTCATTCGAAAAGCTCAAAAGCCTAAAGAGGCACCATTCGTACCCGTTGGAATAGCGGGTTTTGCAGCAATTGTTGCATATGATATATAAACTGAAGAGCAGGGGAAATACTAAAATGTCCATTCATCTGATCCACATGCGTGTGGCAGCCCAAGGCTTTGTTGTAGGAGCAATGACTGTTGGTATGGGCTATTCCATGTATCGGGAATTCTGGGCAAAACCTAAGCCT

ACGCGTACGCGGCCGCTCGAGCAGAAACTCATCTCAGAAGAGGATCTGGCAGCAAATGATATCCTGGATT

ACAAGGATGACGACGATAAGGTTTAA

Protein Sequence: >RC217271 protein sequence

Red=Cloning site Green=Tags(s)

MSTDTGVSLPSYEEDQGSKLIRKAKEAPFVPVGIAGFAAIVAYGLYKLKSRGNTKMSIHLIHMRVAAQGF

VVGAMTVGMGYSMYREFWAKPKP

TRTRPLEQKLISEEDLAANDILDYKDDDDKV

Chromatograms: https://cdn.origene.com/chromatograms/mk6548 c09.zip

Restriction Sites: Sgfl-Mlul



OriGene Technologies, Inc. 9620 Medical Center Drive, Ste 200

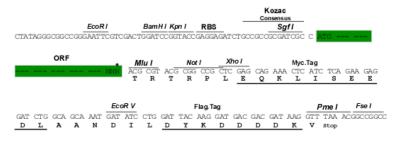
CN: techsupport@origene.cn

Rockville, MD 20850, US Phone: +1-888-267-4436 https://www.origene.com techsupport@origene.com EU: info-de@origene.com



Cloning Scheme:





^{*} The last codon before the Stop codon of the ORF

ACCN: NM 001099669

ORF Size: 279 bp

OTI Disclaimer: The molecular sequence of this clone aligns with the gene accession number as a point of

reference only. However, individual transcript sequences of the same gene can differ through naturally occurring variations (e.g. polymorphisms), each with its own valid existence. This clone is substantially in agreement with the reference, but a complete review of all prevailing

variants is recommended prior to use. More info

OTI Annotation: This clone was engineered to express the complete ORF with an expression tag. Expression

varies depending on the nature of the gene.

Components: The ORF clone is ion-exchange column purified and shipped in a 2D barcoded Matrix tube

containing 10ug of transfection-ready, dried plasmid DNA (reconstitute with 100 ul of water).

Reconstitution Method: 1. Centrifuge at 5,000xg for 5min.

2. Carefully open the tube and add 100ul of sterile water to dissolve the DNA.

3. Close the tube and incubate for 10 minutes at room temperature.

4. Briefly vortex the tube and then do a quick spin (less than 5000xg) to concentrate the liquid

at the bottom.

5. Store the suspended plasmid at -20°C. The DNA is stable for at least one year from date of

shipping when stored at -20°C.

RefSeq: <u>NM 001099669.1</u>, <u>NP 001093139.1</u>

RefSeq Size: 2805 bp
RefSeq ORF: 282 bp
Locus ID: 25994



UniProt ID: Q9Y241

Cytogenetics: 3p22.1

Protein Families: Transmembrane

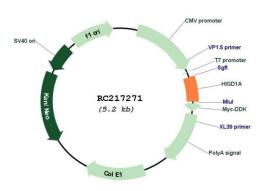
MW: 10.1 kDa

Gene Summary: Proposed subunit of cytochrome c oxidase (COX, complex IV), which is the terminal

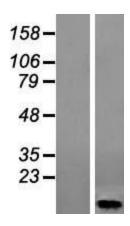
component of the mitochondrial respiratory chain that catalyzes the reduction of oxygen to water. May play a role in the assembly of respiratory supercomplexes.[UniProtKB/Swiss-Prot

Function]

Product images:



Circular map for RC217271



Western blot validation of overexpression lysate (Cat# [LY420483]) using anti-DDK antibody (Cat# [TA50011-100]). Left: Cell lysates from untransfected HEK293T cells; Right: Cell lysates from HEK293T cells transfected with RC217271 using transfection reagent MegaTran 2.0 (Cat# [TT210002]).