

Product datasheet for RC217229L4

OriGene Technologies, Inc.

9620 Medical Center Drive, Ste 200 Rockville, MD 20850, US Phone: +1-888-267-4436 https://www.origene.com techsupport@origene.com EU: info-de@origene.com CN: techsupport@origene.cn

Epithelial Stromal Interaction 1 (EPSTI1) (NM 033255) Human Tagged Lenti ORF Clone

Product data:

Product Type: Expression Plasmids

Product Name: Epithelial Stromal Interaction 1 (EPSTI1) (NM_033255) Human Tagged Lenti ORF Clone

Tag: mGFP

Symbol: Epithelial Stromal Interaction 1

Synonyms: BRESI1

Mammalian Cell Puromycin

Selection:

Vector: pLenti-C-mGFP-P2A-Puro (PS100093)

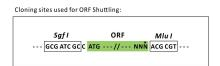
Sgfl-Mlul

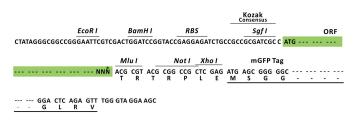
E. coli Selection: Chloramphenicol (34 ug/mL)

ORF Nucleotide The ORF insert of this clone is exactly the same as(RC217229).

Sequence:

Restriction Sites: Cloning Scheme:





^{*} The last codon before the Stop codon of the ORF

ACCN: NM_033255

ORF Size: 921 bp





Epithelial Stromal Interaction 1 (EPSTI1) (NM_033255) Human Tagged Lenti ORF Clone – RC217229L4

OTI Disclaimer: The molecular sequence of this clone aligns with the gene accession number as a point of

reference only. However, individual transcript sequences of the same gene can differ through naturally occurring variations (e.g. polymorphisms), each with its own valid existence. This clone is substantially in agreement with the reference, but a complete review of all prevailing

variants is recommended prior to use. More info

OTI Annotation: This clone was engineered to express the complete ORF with an expression tag. Expression

varies depending on the nature of the gene.

Components: The ORF clone is ion-exchange column purified and shipped in a 2D barcoded Matrix tube

containing 10ug of transfection-ready, dried plasmid DNA (reconstitute with 100 ul of water).

Reconstitution Method: 1. Centrifuge at 5,000xg for 5min.

2. Carefully open the tube and add 100ul of sterile water to dissolve the DNA.

3. Close the tube and incubate for 10 minutes at room temperature.

4. Briefly vortex the tube and then do a quick spin (less than 5000xg) to concentrate the liquid

at the bottom.

5. Store the suspended plasmid at -20°C. The DNA is stable for at least one year from date of

shipping when stored at -20°C.

RefSeq: <u>NM 033255.2</u>

 RefSeq Size:
 1529 bp

 RefSeq ORF:
 924 bp

 Locus ID:
 94240

 UniProt ID:
 Q96|88

Cytogenetics: 13q14.11

Protein Families: Transmembrane

MW: 35.3 kDa

Gene Summary: The protein encoded by this gene has been shown to promote tumor invasion and metastasis

to be upregulated by direct binding of the Kruppel like factor 8 protein to promoter sequences. The translated protein interacts with the amino terminal region of the valosin containing protein gene product, resulting in the nuclear translocation of the nuclear factor kappa B subunit 1 gene product, and activation of target genes. Overexpression of this gene

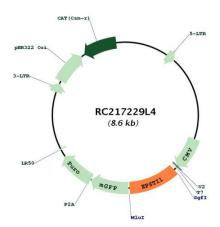
in some invasive cancer cells when overexpressed. Expression of this gene has been shown

has been observed in some breast cancers and in some individuals with systemic lupus

erythematosus (SLE). [provided by RefSeq, Sep 2016]



Product images:



Circular map for RC217229L4