

Product datasheet for RC217115L4

OriGene Technologies, Inc.

9620 Medical Center Drive, Ste 200 Rockville, MD 20850, US Phone: +1-888-267-4436 https://www.origene.com techsupport@origene.com EU: info-de@origene.com CN: techsupport@origene.cn

MEK5 (MAP2K5) (NM_002757) Human Tagged Lenti ORF Clone

Product data:

Product Type: Expression Plasmids

Product Name: MEK5 (MAP2K5) (NM_002757) Human Tagged Lenti ORF Clone

Tag: mGFP Symbol: MEK5

Synonyms: HsT17454; MAPKK5; MEK5; PRKMK5

Mammalian Cell Puromycin

Selection:

Vector: pLenti-C-mGFP-P2A-Puro (PS100093)


Sgfl-Mlul

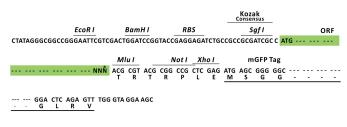
E. coli Selection: Chloramphenicol (34 ug/mL)

ORF Nucleotide The ORF insert of this clone is exactly the same as(RC217115).

Sequence:

Restriction Sites: Cloning Scheme:





^{*} The last codon before the Stop codon of the ORF

ACCN: NM_002757

ORF Size: 1314 bp





MEK5 (MAP2K5) (NM_002757) Human Tagged Lenti ORF Clone - RC217115L4

OTI Disclaimer: The molecular sequence of this clone aligns with the gene accession number as a point of

reference only. However, individual transcript sequences of the same gene can differ through naturally occurring variations (e.g. polymorphisms), each with its own valid existence. This clone is substantially in agreement with the reference, but a complete review of all prevailing

variants is recommended prior to use. More info

OTI Annotation: This clone was engineered to express the complete ORF with an expression tag. Expression

varies depending on the nature of the gene.

Components: The ORF clone is ion-exchange column purified and shipped in a 2D barcoded Matrix tube

containing 10ug of transfection-ready, dried plasmid DNA (reconstitute with 100 ul of water).

Reconstitution Method: 1. Centrifuge at 5,000xg for 5min.

2. Carefully open the tube and add 100ul of sterile water to dissolve the DNA.

3. Close the tube and incubate for 10 minutes at room temperature.

4. Briefly vortex the tube and then do a quick spin (less than 5000xg) to concentrate the liquid

at the bottom.

5. Store the suspended plasmid at -20°C. The DNA is stable for at least one year from date of

shipping when stored at -20°C.

RefSeq: <u>NM 002757.2</u>

RefSeq Size:2334 bpRefSeq ORF:1317 bpLocus ID:5607

UniProt ID: Q13163

Cytogenetics: 15q23

Domains: PB1, pkinase, TyrKc, S TKc

Protein Families: Druggable Genome, Protein Kinase

Protein Pathways: Gap junction, MAPK signaling pathway, Neurotrophin signaling pathway

MW: 48.8 kDa

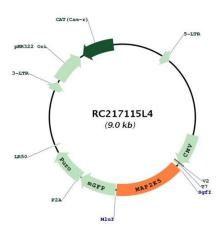
Gene Summary: The protein encoded by this gene is a dual specificity protein kinase that belongs to the MAP

kinase kinase family. This kinase specifically interacts with and activates MAPK7/ERK5. This kinase itself can be phosphorylated and activated by MAP3K3/MEKK3, as well as by atypical protein kinase C isoforms (aPKCs). The signal cascade mediated by this kinase is involved in growth factor stimulated cell proliferation and muscle cell differentiation. Three alternatively spliced transcript variants of this gene encoding distinct isoforms have been described.

[provided by RefSeq, May 2011]



Product images:



Circular map for RC217115L4