

Product datasheet for RC216126

FBXO44 (NM_033182) Human Tagged ORF Clone

Product data:

Product Type: Expression Plasmids

Product Name: FBXO44 (NM_033182) Human Tagged ORF Clone

Tag: Myc-DDK
Symbol: FBXO44

Synonyms: FBG3; FBX6A; FBX30; Fbx44; Fbxo6a

Mammalian Cell

Selection:

Neomycin

Vector:pCMV6-Entry (PS100001)E. coli Selection:Kanamycin (25 ug/mL)

ORF Nucleotide >RC216126 representing NM_033182

Sequence: Red=Cloning site Blue=ORF Green=Tags(s)

TTTTGTAATACGACTCACTATAGGGCGGCCGGGAATTCGTCGACTGGATCCGGTACCGAGGAGATCTGCC

GCCGCGATCGCC

ACGCGTACGCGGCCGCTCGAGCAGAAACTCATCTCAGAAGAGGATCTGGCAGCAAATGATATCCTGGATTACAAGGATGACGACGATAAGGTTTAA



OriGene Technologies, Inc. 9620 Medical Center Drive, Ste 200

CN: techsupport@origene.cn

Rockville, MD 20850, US Phone: +1-888-267-4436 https://www.origene.com techsupport@origene.com EU: info-de@origene.com

FBXO44 (NM_033182) Human Tagged ORF Clone - RC216126

Protein Sequence: >RC216126 representing NM_033182

Red=Cloning site Green=Tags(s)

MAVGNINELPENILLELFTHVPARQLLLNCRLVCSLWRDLIDLVTLWKRKCLREGFITEDWDQPVADWKI FYFLRSLHRNLLHNPCAEEGFEFWSLDVNGGDEWKVEDLSRDQRKEFPNDQVKKYFVTSYYTCLKSQVVD LKAEGYWEELMDTTRPDIEVKDWFAARPDCGSKYQLCVQLLSSAHAPLGTFQPDPATIQQKSDAKWREVS HTFSNYPPGVRYIWFQHGGVDTHYWAGWYGPRVTNSSITIGPPLP

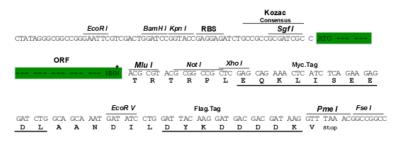
TRTRPLEQKLISEEDLAANDILDYKDDDDKV

Chromatograms: https://cdn.origene.com/chromatograms/mk6116 b07.zip

Restriction Sites: Sgfl-Mlul

Cloning Scheme:





^{*} The last codon before the Stop codon of the ORF

ACCN: NM_033182

ORF Size: 765 bp

OTI Disclaimer: The molecular sequence of this clone aligns with the gene accession number as a point of

reference only. However, individual transcript sequences of the same gene can differ through naturally occurring variations (e.g. polymorphisms), each with its own valid existence. This clone is substantially in agreement with the reference, but a complete review of all prevailing

variants is recommended prior to use. More info

OTI Annotation: This clone was engineered to express the complete ORF with an expression tag. Expression

varies depending on the nature of the gene.

Components: The ORF clone is ion-exchange column purified and shipped in a 2D barcoded Matrix tube

containing 10ug of transfection-ready, dried plasmid DNA (reconstitute with 100 ul of water).



FBXO44 (NM_033182) Human Tagged ORF Clone - RC216126

Reconstitution Method:

- 1. Centrifuge at 5,000xg for 5min.
- 2. Carefully open the tube and add 100ul of sterile water to dissolve the DNA.
- 3. Close the tube and incubate for 10 minutes at room temperature.
- 4. Briefly vortex the tube and then do a quick spin (less than 5000xg) to concentrate the liquid

at the bottom.

5. Store the suspended plasmid at -20°C. The DNA is stable for at least one year from date of

shipping when stored at -20°C.

Note: Plasmids are not sterile. For experiments where strict sterility is required, filtration with

0.22um filter is required.

RefSeq: <u>NM 033182.7</u>

RefSeq Size: 2948 bp

RefSeq ORF: 768 bp
Locus ID: 93611
UniProt ID: Q9H4M3
Cytogenetics: 1p36.22
Domains: F-box, FBA

Protein Families: Druggable Genome

MW: 29.6 kDa

Gene Summary: This gene encodes a member of the F-box protein family which is characterized by an

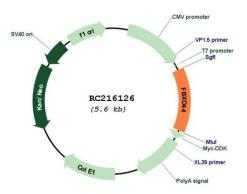
approximately 40 amino acid motif, the F-box. The F-box proteins constitute one of the four subunits of the ubiquitin protein ligase complex called SCFs (SKP1-cullin-F-box), which function in phosphorylation-dependent ubiquitination. The F-box proteins are divided into 3 classes: Fbws containing WD-40 domains, Fbls containing leucine-rich repeats, and Fbxs containing either different protein-protein interaction modules or no recognizable motifs. The protein encoded by this gene belongs to the Fbxs class. It is also a member of the NFB42

(neural F Box 42 kDa) family, similar to F-box only protein 2 and F-box only protein 6. Several alternatively spliced transcript variants encoding two distinct isoforms have been found for

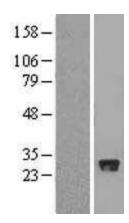
this gene. [provided by RefSeq, Feb 2015]



Product images:



Circular map for RC216126



Western blot validation of overexpression lysate (Cat# [LY403232]) using anti-DDK antibody (Cat# [TA50011-100]). Left: Cell lysates from untransfected HEK293T cells; Right: Cell lysates from HEK293T cells transfected with RC216126 using transfection reagent MegaTran 2.0 (Cat# [TT210002]).