

## **Product datasheet for RC215887L4**

#### 9620 Medical Center Drive, Ste 200 Rockville, MD 20850, US Phone: +1-888-267-4436 https://www.origene.com techsupport@origene.com EU: info-de@origene.com CN: techsupport@origene.cn

OriGene Technologies, Inc.

## ASB6 (NM\_177999) Human Tagged Lenti ORF Clone

**Product data:** 

**Product Type:** Expression Plasmids

**Product Name:** ASB6 (NM\_177999) Human Tagged Lenti ORF Clone

Tag: mGFP Symbol: ASB6

Mammalian Cell Puromycin

Selection:

Vector: pLenti-C-mGFP-P2A-Puro (PS100093)

E. coli Selection: Chloramphenicol (34 ug/mL)

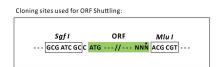
ORF Nucleotide The ORF insert of this cl


Sequence:

The ORF insert of this clone is exactly the same as(RC215887).

Restriction Sites: Sgfl-Mlul

**Cloning Scheme:** 





**ACCN:** NM\_177999

ORF Size: 591 bp



### ASB6 (NM\_177999) Human Tagged Lenti ORF Clone - RC215887L4

**OTI Disclaimer:** The molecular sequence of this clone aligns with the gene accession number as a point of

reference only. However, individual transcript sequences of the same gene can differ through naturally occurring variations (e.g. polymorphisms), each with its own valid existence. This clone is substantially in agreement with the reference, but a complete review of all prevailing

variants is recommended prior to use. More info

**OTI Annotation:** This clone was engineered to express the complete ORF with an expression tag. Expression

varies depending on the nature of the gene.

**Components:** The ORF clone is ion-exchange column purified and shipped in a 2D barcoded Matrix tube

containing 10ug of transfection-ready, dried plasmid DNA (reconstitute with 100 ul of water).

**Reconstitution Method:** 1. Centrifuge at 5,000xg for 5min.

2. Carefully open the tube and add 100ul of sterile water to dissolve the DNA.

3. Close the tube and incubate for 10 minutes at room temperature.

4. Briefly vortex the tube and then do a quick spin (less than 5000xg) to concentrate the liquid

at the bottom.

5. Store the suspended plasmid at -20°C. The DNA is stable for at least one year from date of

shipping when stored at -20°C.

**RefSeq:** <u>NM 177999.1</u>

 RefSeq Size:
 4544 bp

 RefSeq ORF:
 594 bp

 Locus ID:
 140459

 UniProt ID:
 Q9NWX5

**Protein Families:** Druggable Genome

9q34.11

**MW:** 22.2 kDa

Cytogenetics:

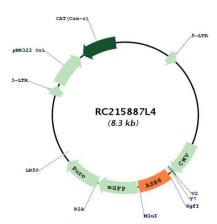
**Gene Summary:** The protein encoded by this gene belongs to a family of ankyrin repeat proteins that, along

with four other protein families, contain a C-terminal SOCS box motif. Growing evidence suggests that the SOCS box, similar to the F-box, acts as a bridge between specific substrate-binding domains and the more generic proteins that comprise a large family of E3 ubiquitin protein ligases. Alternatively spliced transcript variants have been identified for this gene.

[provided by RefSeq, Jan 2011]



# **Product images:**



Circular map for RC215887L4