

## Product datasheet for RC215726L4

#### OriGene Technologies, Inc.

9620 Medical Center Drive, Ste 200 Rockville, MD 20850, US Phone: +1-888-267-4436 https://www.origene.com techsupport@origene.com EU: info-de@origene.com CN: techsupport@origene.cn

## HMG2L1 (HMGXB4) (NM\_014250) Human Tagged Lenti ORF Clone

#### **Product data:**

**Product Type:** Expression Plasmids

Product Name: HMG2L1 (HMGXB4) (NM\_014250) Human Tagged Lenti ORF Clone

Tag: mGFP
Symbol: HMG2L1

Synonyms: high-mobility group protein 2-like 1; HMG2L1; HMGBCG; HMG box domain containing 4;

OTTHUMP00000028778; THC211630

Mammalian Cell

Selection:

Puromycin

**Vector:** pLenti-C-mGFP-P2A-Puro (PS100093)

E. coli Selection: Chloramphenicol (34 ug/mL)

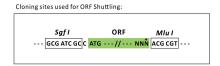
**ORF Nucleotide** 

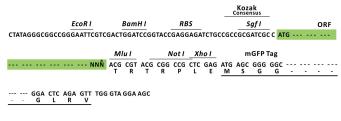
The ORF insert of this clone is exactly the same as(RC215726).

Sequence:

**Restriction Sites:** Sgfl-Mlul

**Cloning Scheme:** 





<sup>\*</sup> The last codon before the Stop codon of the ORF.

**ACCN:** NM\_014250 **ORF Size:** 1476 bp





### HMG2L1 (HMGXB4) (NM\_014250) Human Tagged Lenti ORF Clone - RC215726L4

**OTI Disclaimer:** The molecular sequence of this clone aligns with the gene accession number as a point of

reference only. However, individual transcript sequences of the same gene can differ through naturally occurring variations (e.g. polymorphisms), each with its own valid existence. This clone is substantially in agreement with the reference, but a complete review of all prevailing

variants is recommended prior to use. More info

**OTI Annotation:** This clone was engineered to express the complete ORF with an expression tag. Expression

varies depending on the nature of the gene.

**Components:** The ORF clone is ion-exchange column purified and shipped in a 2D barcoded Matrix tube

containing 10ug of transfection-ready, dried plasmid DNA (reconstitute with 100 ul of water).

**Reconstitution Method:** 1. Centrifuge at 5,000xg for 5min.

2. Carefully open the tube and add 100ul of sterile water to dissolve the DNA.

3. Close the tube and incubate for 10 minutes at room temperature.

4. Briefly vortex the tube and then do a quick spin (less than 5000xg) to concentrate the liquid

at the bottom.

5. Store the suspended plasmid at -20°C. The DNA is stable for at least one year from date of

shipping when stored at -20°C.

RefSeq: <u>NM 014250.1</u>, <u>NP 055065.1</u>

RefSeq Size: 4121 bp
RefSeq ORF: 1478 bp
Locus ID: 10042
Cytogenetics: 22q12.3

**Protein Families:** Transcription Factors

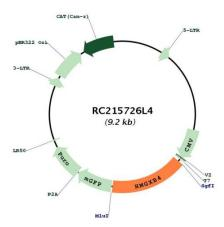
**MW:** 53 kDa

Gene Summary: High mobility group (HMG) proteins are nonhistone chromosomal proteins. See HMG2 (MIM

163906) for additional information on HMG proteins. [supplied by OMIM, Nov 2010]



# **Product images:**



Circular map for RC215726L4