

Product datasheet for RC215296L2

9620 Medical Center Drive, Ste 200 Rockville, MD 20850, US Phone: +1-888-267-4436 https://www.origene.com techsupport@origene.com EU: info-de@origene.com CN: techsupport@origene.cn

OriGene Technologies, Inc.

KIRREL2 (NM_032123) Human Tagged Lenti ORF Clone

Product data:

Product Type: Expression Plasmids

Product Name: KIRREL2 (NM_032123) Human Tagged Lenti ORF Clone

Tag: mGFP
Symbol: KIRREL2

Synonyms: FILTRIN; NEPH3; NLG1

Mammalian Cell None

Selection:

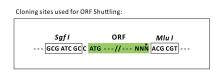
Vector:pLenti-C-mGFP (PS100071)E. coli Selection:Chloramphenicol (34 ug/mL)

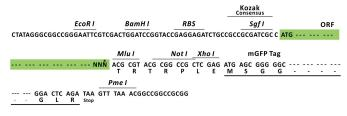
ORF Nucleotide The ORF insert of this clone is exactly the same as(RC215296).

Sequence:

Restriction Sites: Sgfl-Mlul

Cloning Scheme:





st The last codon before the Stop codon of the ORF.

ACCN: NM_032123

ORF Size: 1899 bp



KIRREL2 (NM_032123) Human Tagged Lenti ORF Clone - RC215296L2

OTI Disclaimer: The molecular sequence of this clone aligns with the gene accession number as a point of

reference only. However, individual transcript sequences of the same gene can differ through naturally occurring variations (e.g. polymorphisms), each with its own valid existence. This clone is substantially in agreement with the reference, but a complete review of all prevailing

variants is recommended prior to use. More info

OTI Annotation: This clone was engineered to express the complete ORF with an expression tag. Expression

varies depending on the nature of the gene.

Components: The ORF clone is ion-exchange column purified and shipped in a 2D barcoded Matrix tube

containing 10ug of transfection-ready, dried plasmid DNA (reconstitute with 100 ul of water).

Reconstitution Method: 1. Centrifuge at 5,000xg for 5min.

2. Carefully open the tube and add 100ul of sterile water to dissolve the DNA.

3. Close the tube and incubate for 10 minutes at room temperature.

4. Briefly vortex the tube and then do a quick spin (less than 5000xg) to concentrate the liquid

at the bottom.

5. Store the suspended plasmid at -20°C. The DNA is stable for at least one year from date of

shipping when stored at -20°C.

RefSeq: <u>NM 032123.4</u>

 RefSeq Size:
 2153 bp

 RefSeq ORF:
 1902 bp

 Locus ID:
 84063

 UniProt ID:
 Q6UWL6

 Cytogenetics:
 19q13.12

Protein Families: Transmembrane

MW: 66.9 kDa

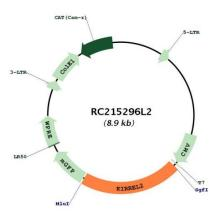
Gene Summary: This gene encodes a type I transmembrane protein and member of the immunoglobulin

superfamily of cell adhesion molecules. The encoded protein localizes to adherens junctions in pancreatic beta cells and regulates insulin secretion. Autoantibodies against the encoded protein have been detected in serum from patients with type 1 diabetes. This gene may also play a role in glomerular development and decreased expression of this gene has been observed in human glomerular diseases. This gene and the related opposite-strand gene nephrin (GeneID: 527362) are regulated by a bidirectional promoter. [provided by RefSeq, Jul

2016]



Product images:



Circular map for RC215296L2